
### FOURTH EDITION

## TEACHING by PRINCIPLES

AN INTERACTIVE APPROACH
TO LANGUAGE PEDAGOGY



## FOURTH EDITION

# TEACHING by PRINCIPLES

AN INTERACTIVE APPROACH
TO LANGUAGE PEDAGOGY

H. DOUGLAS BROWN

San Francisco State University

HEEKYEONG LEE

Monterey Institute of International Studies

#### Teaching by Principles: An Interactive Approach to Language Pedagogy, Fourth Edition

Copyright © 2015 by Pearson Education, Inc. All rights reserved.

No part of this publication may be reproduced, stored in a retrieval system, or transmitted in any form or by any means, electronic, mechanical, photocopying, recording, or otherwise, without the prior permission of the publisher.

Pearson Education, 10 Bank Street, White Plains, NY 10606

**Staff Credits**: The people who made up the **Teaching by Principles, Fourth Edition**, team—representing editorial, production, design, photo/text rights, and manufacturing—are Tracey Cataldo, Rosa Chapinal, Aerin Csigay, Warren Fischbach, Nancy Flaggman, Linda Moser, Joan Poole, and Robert Ruvo.

Cover design: Warren Fischbach

Cover image provided by: Christian Delbert/Shutterstock

Project management and text composition: Kelly Ricci/iEnergizer Aptara<sup>®</sup>, Inc.

**Text font:** 10.5/12.5, ITC Garamond Std **Text credits:** Please see page 667.

Library of Congress Cataloging-in-Publication Data

Brown, H. Douglas

Teaching by principles: an interactive approach to language pedagogy/

H. Douglas Brown, San Francisco State University;

Heekyeong Lee, Monterey Institute of International Studies. — Fourth edition. pages cm

Includes bibliographical references and indexes.

ISBN 978-0-13-392585-2

1. Language and languages--Study and teaching. I. Lee, Heekyeong. II. Title. P51.B7754 2015

418.0071--dc23

2014047746

ISBN 10: 0-13-392585-4

ISBN 13: 978-0-13-392585-2 (Print)

ISBN 13: 978-1-48-866688-9 (PDF)

Printed in the United States of America

1 2 3 4 5 6 7 8 9 10—V056—20 19 18 17 16 15

## CONTENTS

Preface, xiii

PART I. FOUNDATIONS FOR CLASSROOM PRACTICE	1
Chapter 1 Getting Started	2
A Classroom Observation, 3	
Analyzing the Lesson, 8	
For the Teacher: Activities (A) & Discussion (D), 11	
For Your Further Reading, 12	
Chapter 2 A Century of Language Teaching	14
What Do We Mean by Method? 15	
Changing Winds and Shifting Sands, 17	
The "Early" Years, 17	
Classical and Grammar Translation Methods, 17	
Gouin's Series Method, 19	
The Direct Method, 20	
The Audiolingual Method, 21	
The "Designer" Methods Era, 23	
Community Language Learning, 23	
Suggestopedia, 24	
The Silent Way, 25	
Total Physical Response and the Natural Approach, 26	
The Dawning of a New Era, 28	
Notional-Functional Syllabuses, 28	
Communicative Language Teaching, 30	
For the Teacher: Activities (A) & Discussion (D), 34	
For Your Further Reading, 38	

Chapter 3 Contextualizing Communicative Approaches 39
The Postmethod Condition, 40 The Dysfunction of the Theory-Practice Dichotomy, 41 An Informed Eclectic Approach, 42 General Approaches, 44  Learner-Centered Instruction, 45 Task-Based Language Teaching, 46 Theme-Based Instruction, 49 Experiential and Project-Based Learning, 50 Strategies-Based Instruction, 51 Other Collaborative Approaches, 55 Specific Approaches, 56  Content-Based Language Teaching, 57 Immersion and Sheltered Models, 58 Bilingual Education, 59 Workplace and Vocational L2 Instruction, 60 Languages for Specific Purposes, 61 Corpus-Based Teaching, 62
For the Teacher: Activities (A) & Discussion (D), 64 For Your Further Reading, 65
Chapter 4 Teaching by Principles 66
Automaticity, 67 Transfer, 69 Reward, 72 Self-Regulation, 74 Identity and Investment, 76 Interaction, 79 Languaculture, 81 Agency, 83 For the Teacher: Activities (A) & Discussion (D), 86 For Your Further Reading, 87
Chapter 5 Agency in Language Learning 88
Approaches to Understanding Agency, 89 Agency and Self-Efficacy, 90 Agency, Rewards, and Motivation, 91 Agency and Embodiment, 94 Cognition, Emotion, and Agency, 96 Agency in a Sociopolitical Context, 98 Enacting the Principle of Agency in L2 Classrooms, 100 Encourage Learners to Do Language, 100 Allow Learners' Voice to Develop, 101

Promote Perceptual Learning and Affordances, 102 Guide Students to Develop Self-Regulating Strategies, 103 For the Teacher: Activities (A) & Discussion (D), 104 For Your Further Reading, 105	
PART II. CONTEXTS OF LEARNING AND TEACHING	107
Chapter 6 Teaching Across Age Levels	108
Teaching Children: The Younger, the Better? 109 Intellectual Development, 110 Attention Span, 111 Sensory Input, 112 Affective Factors, 113 Authentic, Meaningful Language, 113 Teaching Adults: The "Adult Advantage"? 117 Teaching "In Between," 119 For the Teacher: Activities (A) & Discussion (D), 128 For Your Further Reading, 129	
Chapter 7 Teaching Across Proficiency Levels	130
Defining Proficiency Levels, 131  FSI/ILR Levels, 131  IELTS Band Scale, 132  ACTFL Proficiency Guidelines, 133  The Common European Framework of Reference (CEFR), 136  Teaching Beginning Levels, 139  Teaching Intermediate Levels: Beyond the "Plateau," 143  Teaching Advanced Levels, 150  For the Teacher: Activities (A) & Discussion (D), 153  For Your Further Reading, 154	
Chapter 8 Cultural and Sociopolitical Contexts	156
Language and Culture, 156 Culture, Discourse, and Identity, 157 Contexts of Language Learning and Teaching, 160 Globalization and Language Education, 162 English in a Globalizing World, 162 English as an International Language, 163 NESTs and NNESTs, 165	

Superdiversity, Transnational, and Translingual Practice, 166

Intercultural Competence, 167

Language Policy, 167

Institutional Contexts, 170 Elementary and Secondary Schools, 170 Post-Secondary and Adult Education, 172 Institutions of Higher Education, 173 For the Teacher: Activities (A) & Discussion (D), 174 For Your Further Reading, 175	
PART III. PRACTICAL CLASSROOM CONSIDERATIONS	<b>177</b>
Chapter 9 Curriculum and Course Design	178
Defining Terms, 179 Overview of the Course Design Process, 180 A Personal Experience in Course Design, 180 Situation Analysis, 182 Needs Analysis, 183 Problematizing, 184 Specifying Goals, 187 Conceptualizing a Course Syllabus, 188 Selecting Textbooks, Materials, and Resources, 189 Assessment, 190 Course Revision, 191 A Personal Experience: The Rest of the Story, 192 For the Teacher: Activities (A) & Discussion (D), 193 For Your Further Reading, 194	
Chapter 10 Lesson Planning  "Beneath" the Lesson Plan, 196  Format of a Lesson Plan, 198  Guidelines for Lesson Planning, 202  A Sample Lesson Plan, 208  For the Teacher: Activities (A) & Discussion (D), 216  For Your Further Reading, 217	196
Chapter 11 Techniques, Textbooks, and Materials  Techniques Redefined, 219 Categorizing Techniques, 220 The Manipulation–Communication Continuum, 221 Controlled versus Open-Ended Techniques, 222 Mechanical, Meaningful, and Communicative Techniques, 223 A Taxonomy of Techniques, 225  Textbooks, 228 Textbook Adaptation, 228 Textbook Selection, 232  Other Classroom Aids and Materials, 232	219

For the Teacher: Activities (A) & Discussion (D), 235 For Your Further Reading, 236
Chapter 12 Technology in Language Learning and Teaching 237
Historical Developments, 238
Computer-Assisted Language Learning (CALL), 238
Mobile-Assisted Language Learning (MALL), 239
Benefits of Technology Integration, 240
TESOL Technology Standards, 241
Opportunities for Interaction, 242
Access to Authentic Linguistic Data and Use, 243
Enacting Agency and Identity, 243 Opportunities for Cross-Cultural Learning, 244
Principles for Using Technology in Language Teaching, 245
Classroom Applications, 247
Reading and Writing, 247
Listening and Speaking, 249
Grammar and Vocabulary Practice, 251
For the Teacher: Activities (A) & Discussion (D), 254
For Your Further Reading, 255
Chapter 13 Creating an Interactive Classroom 257
Exploring Interaction, 258
Interactive Principles, 259
Interactive Teachers, 259
Interactive Students, 261
Initiating Interaction: Questioning Strategies, 262
Functions and Advantages of Teacher Questions, 262
Display and Referential Questions, 264
Categories of Referential Questions, 264
Other Means of Stimulating Interaction, 266 Group Work: The Standard Bearer of CLT, 267
Myths about Group Work, 268
Myth #1: The Teacher Is No Longer in Control of the Class, 269
Myth #2: Students Will Use Their Native Language, 269
Myth #3: Students' Errors Will Be Reinforced in Small Groups, 270
Myth #4: Teachers Cannot Monitor All Groups at Once, 271
Myth #5: Some Learners Prefer to Work Alone, 271
Myth #6: Diverse Student Learning Styles Complicate Group Work, 271
Advantages of Group Work, 272
Group Work Generates Interactive Language, 272
Group Work Offers an Embracing Affective Climate, 273

Group Work Promotes Learner Responsibility and Autonomy, 273 Group Work Is a Step Toward Individualizing Instruction, 273

Classroom Language, 274 Pair Work versus Group Work, 275 Group Work Techniques, 276 Planning and Initiating Group Work Tasks, 282 Monitoring the Task, 284 Debriefing (Processing) the Task, 285 For the Teacher: Activities (A) & Discussion (D), 286 For Your Further Reading, 287	
Chapter 14 Classroom Management	289
General Principles of Classroom Management, 289  The Physical Environment of the Classroom, 291 Sight, Sound, and Comfort, 291 Seating Arrangements, 292 Chalkboard (Whiteboard) Use, 292 Equipment, 293  Your Voice and Body Language, 293  Unplanned Teaching: Midstream Lesson Changes, 295  Teaching Under Adverse Circumstances, 296 Teaching Large Classes, 296 Teaching Multiple Proficiency Levels in the Same Class, 298	
"Target Language Only" in the Classroom? 299 Compromising with the "Institution," 301 Discipline, 301	
Cheating, 302 Teachers' Roles and Styles, 304 Roles, 304 Teaching Styles, 304 Cultural Expectations, 305 Creating a Positive Classroom Climate, 306 Establish Rapport, 306 Balance Praise and Criticism, 307 Generate Energy, 308 For the Teacher: Activities (A) & Discussion (D), 309 For Your Further Reading, 311	
PART IV. TEACHING LANGUAGE SKILLS	313
Chapter 15 Teaching Listening	314
Integrating the Four Skills, 315 Listening Comprehension in Pedagogical Research, 316 A Historical Sketch, 316 Myths and Pedagogical Objectives, 318	

An Interactive Model of Listening Comprehension, 319 Types of Spoken Language, 321 What Makes Listening Difficult? 323 Microskills and Macroskills of Listening, 326 Types of Classroom Listening Performance, 328 Principles for Teaching Listening Skills, 330 Listening Techniques from Beginning to Advanced, 333 A Sample Listening Lesson, 338 Assessing Listening in the Classroom, 340 Disambiguating the Terms Assessment and Test, 340 Assessing Types of Listening and Micro- and Macroskills, 342 For the Teacher: Activities (A) & Discussion (D), 343 For Your Further Reading, 344 Chapter 16 Teaching Speaking 345 Oral Communication Skills in Pedagogical Research, 345 Conversational Discourse, 345 Teaching Pronunciation, 346 Accuracy and Fluency, 346 Complexity, 347 Affective Factors, 347 The Interaction Effect, 348 Intelligibility, 348 Corpus-Based Data on Spoken Language, 349 Genres of Spoken Language, 349 Types of Spoken Language, 349 What Makes Speaking Difficult? 350 Micro- and Macroskills of Oral Communication, 351 Types of Classroom Speaking Performance, 353 Principles for Teaching Speaking Skills, 356 Teaching Conversation, 358 Oral Communication for Academic Purposes, 369 Discussions, 369 Presentations, 371 Teaching Pronunciation, 371 Meaningful Minimal Pairs, 378 Other Oral Communication Techniques, 379 Focus on Form and Error Treatment, 380 The Role of Feedback, 380 How to Treat Errors, 381 Assessing Speaking in the Classroom, 384 Item Types and Tasks for Assessing Speaking, 384 Evaluating and Scoring Speaking Tasks, 386 For the Teacher: Activities (A) & Discussion (D), 387

For Your Further Reading, 388

Chapter 17 Teaching Reading	389
Research on Reading in a Second Language, 389 Genres of Written Language, 395 Characteristics of Written Language, 397 Micro- and Macroskills for Reading Comprehension, 400 Strategies for Reading Comprehension, 401 Types of Classroom Reading Performance, 408 Principles for Teaching Reading Skills, 409 Two Reading Lessons, 414 Assessing Reading, 422 For the Teacher: Activities (A) & Discussion (D), 423 For Your Further Reading, 424	
Chapter 18 Teaching Writing	426
Research on Second Language Writing, 426 Types of Written Language, 435 Characteristics of Written Language: A Writer's View, 435 Micro- and Macroskills for Writing, 437 Types of Classroom Writing Performance, 438	
Chapter 19 Teaching Grammar and Vocabulary	462
Grammar, 463 Three Dimensions of Grammar, 463 Grammar and Discourse, 464 Emergent Grammar, 465 Approaches to Form-Focused Instruction, 466 Explicit Presentation of Forms, 466 Implicit Presentation of Forms, 469 Focus on Form, 469 Feedback on Errors, 470 A Lexicogrammatical Approach, 471	

Principles for Teaching Grammar, 473	
Grammar Techniques, 474	
Teaching Vocabulary, 480	
Historical Perspectives, 480	
Strategies for Teaching Vocabulary, 481	
For the Teacher: Activities (A) & Discussion (D), 485	
For Your Further Reading, 486	
PART V. ASSESSING LANGUAGE SKILLS	487
Chapter 20 Language Assessment: Principles and Issues	488
Defining Test and Assessment, 488	
Principles of Language Assessment, 490	
Practicality, 491	
Reliability, 491	
Validity, 492	
Authenticity, 496	
Washback, 497	
Kinds of Tests, 499	
Proficiency Tests, 499	
Diagnostic Tests, 500	
Placement Tests, 500	
Achievement Tests, 500	
Aptitude Tests, 501	
Issues in Language Assessment, 502 Large-Scale Tests of Language Ability, 502	
Authenticity, 503	
Performance-Based Assessment, 504	
Expanding the "IQ" Concept of Intelligence, 505	
Alternatives in Classroom-Based Assessment, 506	
The "Social Turn" and Language Assessment, 507	
Critical Language Assessment, 508	
For the Teacher: Activities (A) & Discussion (D), 510	
For Your Further Reading, 511	
Chapter 21 Classroom-Based Assessment	513
Norm-Referenced and Criterion-Referenced Tests, 514	
Some Practical Steps to Test Construction, 515	
Transforming and Adapting Existing Tests, 521	
Alternatives in Assessment, 525	
Portfolios, 526	
Journals, 527	
Conferences, 528	

Credits, 667

Observations, 529

Scrutinizing the Alternatives, 532  Maximizing Practicality and Reliability, 532  Performance-Based Assessment, 534  For the Teacher: Activities (A) & Discussion (D), 536  For Your Further Reading, 537	
PART VI. LIFELONG LEARNING	539
Chapter 22 Teacher Development	540
Peak Performers, 542 Effective Language Teachers, 545 Classroom Observation, 548 Classroom-Based "Action" Research, 554 Teacher Collaboration: Learning from Each Other, 559 Further Avenues of Professional Development, 564 The Multiple Roles of a Language Teacher, 568 For the Teacher: Activities (A) & Discussion (D), 570 For Your Further Reading, 572	
Chapter 23 Teachers for Social Responsibility	574
Critical Pedagogy, 575 Teaching as a Subversive Activity, 575 Some Cautionary Observations, 576 Controversial Issues in the Language Classroom, 578 Moral Dilemmas and Moral Imperatives, 581 Agents for Change, 584 For the Teacher: Activities (A) & Discussion (D), 585 For Your Further Reading, 586	
Bibliography, 589	
Glossary, 628	
Name Index, 641	
Subject Index, 646	

#### **PRFFACE**

For those of you who used the third edition of *Teaching by Principles*, you'll notice some refreshing changes in this fourth edition.

I'm delighted that Dr. Heekyeong Lee of Monterey Institute of International Studies joined me as a coauthor for this edition. Her special interests in the subfields of sociopolitical issues, pedagogical grammar, technology, and the emerging construct of agency have added new dimensions to the current edition. And with her years of experience in language teacher education in several contexts, she has been an ideal partner in creating this latest edition.

You'll also discover significant changes, updates, additions—and a few deletions—here that appropriately reflect the growth of this burgeoning field of second language (L2) teacher education. Those changes are detailed below.

Finally, they say you should never judge a book by its cover, but we hope that the image of a lighthouse on this cover is symbolic of the mission of language teachers (and learners) around the globe. Through mutually intelligible linguistic exchanges, we are becoming better able to train a shining beacon on the open seas of international cooperation, cultural understanding, and global partnerships. Perhaps that same light has already steered us clear of the treacherous rocky shoals of social, political, and military conflict. But a quick glance at world headlines tells us we language users around the world still face many challenges in reaching peaceful negotiation in the stormy seas of injustice, violence, and hatred.

#### **PURPOSE AND AUDIENCE**

The purpose and audience of the fourth edition of *Teaching by Principles* (*TBP*) remain much the same:

- TBP is a synthesis of the state of the art of language teaching.
- *TBP* focuses on the key ingredient of communicative language teaching: interaction.
- *TBP* primarily addresses the needs of those in teacher education programs who seek information and expertise in language teaching.

- *TBP* also serves as a refresher course, or a handbook, for those who have had experience in teaching.
- *TBP* addresses teachers of all languages (with some preference for English), in many different contexts, including "second" and "foreign" language situations, and teaching in virtually every conceivable cultural, political, and geographical context.
- *TBP* is designed to be read, studied, and enjoyed by those with little or no previous work in linguistics, psychology, or second language acquisition (SLA).
- *TBP* helps teachers to build a repertoire of classroom techniques that are firmly embedded in well-established principles of SLA.

Most of these principles are treated comprehensively in the companion to this volume, *Principles of Language Learning and Teaching (PLLT)* (H. D. Brown, 2014) now in its sixth edition. Those who use *TBP* in their teacher-training program could benefit from (a) having first read *PLLT*, or (b) using *PLLT* as a concurrent or supplementary text. However, *TBP* can be used effectively without its companion, because major principles are summarized here in the early chapters.

#### PRINCIPAL FEATURES

The major features of the previous editions of *TBP* are retained:

- A comprehensive course in L2 teaching methodology with classroom applications throughout.
- A practical focus grounded in fundamental principles of SLA.
- Reader-friendly prose that speaks to teachers in plain, understandable language, yet with references to related research.
- A step-by-step approach to teaching language interactively that helps the novice teacher to become confident in directing collaborative, student-centered, communicative classrooms.
- A set of questions for reflection at the beginning of each chapter to center the reader on issues and topics to be covered.
- End-of-chapter topics for discussion, action, and research, many of which model an interactive classroom by providing tasks for pairs and small groups.
- Suggestions for further reading at the end of each chapter, annotated to facilitate informed choices of supplementary reading.

#### IMPROVEMENTS IN THE FOURTH EDITION

A number of improvements have been made in this edition:

- 1. New chapters. Several chapters have undergone major restructuring.
  - Chapter 4 (Teaching by Principles) has a new look, with eight principles representing a trimmer set of foundation stones for teaching.

- Research on SLA in the last decade casts new light on the field, yielding new findings, new insights, and new perspectives. Many of the original twelve principles from the third edition are retained, but the reframing better represents key findings of the last decade.
- Chapter 5 (Agency in Language Learning) is completely new. Agency now serves as a prime example of one of the eight principles, described and applied to classrooms.
- Chapter 8 (Sociopolitical Contexts) is rewritten to reflect the tremendous quantity and quality of recent research on the interrelationship of language, society, ethnicity, culture, politics, and educational philosophy.
- Chapter 12 (Technology) has been reconstructed from the ground up. With the mushrooming advances in technology, from the ubiquitous possession of smartphones around the globe to apps available to every language learner, technology reaches into every aspect of people's lives. This growth is now reflected in this chapter.
- Chapter 19 (Teaching Grammar and Vocabulary) has undergone a major reworking to reflect recent advances in form-focused instruction.
- 2. Previous chapters deleted or replaced. A growing profession is reflected in new chapters, but growth means pruning, and so some chapters from the third edition have been deleted and their content distilled into other chapters.
  - Chapter 5: In the last edition, the featured principle was intrinsic motivation, which is now incorporated into Chapter 4 and other chapters.
  - Chapters 13 and 14: The two chapters on interaction and group work have been combined into a new Chapter 13.
  - Chapter 16: Strategies-based instruction is now a part of Chapter 4 and other chapters.
  - Chapter 17: The integration of the various skills is now interspersed into Chapters 15 through 18.
- **3. Questions for reflection.** At the beginning of each chapter, questions serve as advance organizers and a preview of the topics coming up in the chapter.
- **4. Tips for teaching.** When a set of practical guidelines lends itself to the kind of list that a reader might want to flag for later reference, boxes with a "tips" \(\infty\) icon have been inserted. Collectively, these tips can add up to handy strategies for improving one's pedagogy.
- 5. Classroom Connections. In all but two chapters, occasional "classroom connections" have been added to spur the reader to think about the practical classroom implications and applications of a concept, principle, or research finding. These can also serve as class discussion topics or as pair/group work activity.
- **6. Glossary.** Throughout *TBP*, certain specialized concepts and terms have been boldfaced when presented for the first time. In virtually all of these

- instances, the term is contextually defined as it is presented. To aid in later references to such terms, a glossary listing all these terms is now included.
- 7. Updated references. In the eight years since the 2007 edition was published, the field of language pedagogy has made some significant advances that are reflected in every chapter of the book. The result is the addition of over 400 new bibliographic references in this edition! Also noticeable are new and updated suggestions for further reading at the end of each chapter.

#### ACKNOWLEDGMENTS

This fourth edition of Teaching by Principles is a collective product of decades of instruction and research in language pedagogy by both of us. During that time, it has been our pleasure and challenge to teach and to learn from hundreds of students in our courses. We're grateful for those inquisitive minds now scattered across the country and around the world—whose insights are well represented here.

We're especially grateful for the exceptionally helpful reviews we received on the third edition, resulting in ideas, concepts, insights, and references that are now woven into the present edition. Thanks to all of you: Suresh Canagarajah, Pennsylvania State University; Carol Chapelle, Iowa State University; Kathleen Graves, University of Michigan; Loretta Gray, Central Washington University; Mark James, Arizona State University; Joseph Lee, Ohio University; John Murphy, Georgia State University; Caroline Payant, University of Idaho; and Suzanne Scott, California State University, Humboldt.

We're also indebted to teachers, colleagues, authors, and co-researchers in many countries of the world whom we have had the privilege of knowing, reading, consulting, and befriending over the years. We learn so much from the exchanges of ideas and issues and stories from these contacts!

Published books are always a product of teamwork, and we appreciate our collaboration with editors, artists, marketers, and managers at Pearson Education in White Plains, New York, all of whom helped to give birth to this revision.

Last but by no means least, we are both grateful for the amazing support that our respective spouses (that is, one spouse for each of us!) have given over the years. A great big thank you to Ferenc and to Mary, who magnanimously put up with our need for long hours of uninterrupted focus for our research and writing activity. This support and nurture on the home front is a loving affirmation of our work!

## FOUNDATIONS FOR CLASSROOM PRACTICE

The five chapters of this first part of *Teaching by Principles* provide background information that will facilitate the comprehension of subsequent chapters by defining terms, concepts, and issues in the field. Here is a quick overview:

- Chapter 1, Getting Started, gives readers a picture of a typical language lesson. A lesson is described, then readers are probed in the form of questions to look at the choices that the teacher made in carrying out the planned events of the class hour.
- Chapter 2, A Century of Language Teaching, offers a historical survey of language teaching trends and methods in the twentieth century.
- Chapter 3, Contextualizing Communicative Approaches, is a sweeping description of current "post-method" approaches in the spirit of communicative language teaching (CLT) principles.
- Chapter 4, Teaching by Principles, is a detailed description of eight foundational principles for the rest of the book, and upon which teachers can systematically build classroom lessons and techniques.
- Chapter 5, Agency in Language Learning, elaborates on what we see as a central principle of language teaching. It illustrates the complexity of any single principle and the multiple possible implications and applications of such a principle to practical considerations in the language classroom.

## **GETTING STARTED**

#### **Questions for Reflection**

- How does a typical language lesson unfold and what are its component parts?
- How do teachers transition from one component to another in a language lesson?
- As an observer of a class, what should you look for?
- What are some of the *choices* that a teacher makes, minute by minute, in delivering a planned lesson?

Welcome to the language teaching profession! Helping your students to learn an additional language will guarantee you more than your fair share of challenges, growth, joy, and fulfillment.

*Challenges* await you at every turn in your professional path. The discipline of language pedagogy is full of perplexing questions about how people learn foreign languages successfully.

Opportunities for *growth* abound because, for as long as you continue to teach, you will never run out of new questions, new possibilities, new ways of looking at your students, and new ways of looking at yourself.

The *joy* of teaching lies in the vicarious pleasure of witnessing your students' attainment of broader and broader vistas of linguistic proficiency and in facilitating the creation of a community of learners in your classroom.

And, ultimately, few professions can offer the *fulfillment* of knowing that your seemingly insignificant work really can make a difference in a world in need of communication that transcends national borders and interests.

You may be a little apprehensive about what kind of teacher you are going to be. What will it be like to be in front of a classroom full of expectant ears and eyes, hanging on my every word and action, ready and waiting to pounce on me if I make a false move? How will I develop the composure and poise that I've seen modeled by "master" teachers? Will I be able to take the sea of theoretical information about second language acquisition that I have studied and transform it into practical classroom applications? How do I plan a lesson? What do I do if my lesson plan falls apart? Where do I begin?

Before you ask any more questions, which might at this stage overwhelm you, sit back for a moment and tell yourself that you can indeed become a teacher who will fully meet the challenges ahead and who will grow in professional expertise, thereby opening the doors of joy and fulfillment. This textbook is designed to help you take that developmental journey one step at a time.

The first step in that journey is to come with us into a language classroom and observe what happens. Take special note, as the lesson unfolds, of each choice that the teacher makes: choices about how to begin the lesson, which activity will come next, how long to continue an activity, whom to call on, whether to correct a student, and so on. Everything a teacher says and does in the classroom is the result of conscious or subconscious choices among many alternatives. Many of these choices are—or should be—the result of careful consideration of underlying principles of second language learning and teaching.

#### A CLASSROOM OBSERVATION

The classroom we are about to enter is in a private language school in Seoul, Korea. Inside the classroom, a course in English as an Additional Language\* (EAL) is taking place. The 14 students in the course are young adults, most of whom are recent college graduates and now are working in businesses in Seoul. This is an intermediate level class; most of the students "graduated" into the class after completing the beginner's level. The goal of the course is for students to be able to use English in their occupations, for future international travel, and to a minor extent in their local context (television, movies, pop culture, Internet). A few might eventually proceed to more advanced levels of English for job-related or academic purposes.

The course focuses on integrative skills (combining the four skills of listening, speaking, reading, and writing). The main textbook being used is Top Notch: English for Today's World, Second Edition, Level 2 (Saslow & Ascher, 2011). At this stage, two weeks into the course, the students are still not completely confident in their speaking ability, but can engage in simple social conversations and make some practical requests. Their listening ability varies but the teacher is able to appropriately adapt the textbook material to their level. They are quite good readers, having had English classes in their university studies. Their writing is modestly accurate at the sentence level using basic grammar, but rhetorical factors involved in composing an essay remain a challenge.

The lesson we are about to observe centers on the topic of "movies and entertainment." The functional focus of the lesson is:

• Discussing preferences, likes, and dislikes

The formal objectives of the lesson are:

- Students will comprehend and produce "would rather" in meaningful sentences;
- Students will use a number of terms to categorize types of movies.

<sup>\*</sup> English as an Additional Language (EAL) is used in this book as a generic acronym to refer to instruction of English to speakers of other languages in any country under any circumstance. It subsumes both ESL (English in English-speaking countries) and EFL (English in non-English-speaking countries.)

The teacher, Ms. Choi, a native of Seoul, has about five years of teaching experience, and holds a certificate in Teaching English to Speakers of Other Languages (TESOL) from a local university in Seoul. Her English is excellent, partly the result of spending two years in Canada as a high school student while her father was assigned work there for his electronics company. She is confident, poised, and shows a great deal of empathy for her students. They seem to appreciate her warmth.

The lesson we are about to observe is reasonably well planned and executed, and characteristic of current communicative language teaching methodology. However, it is not necessarily "perfect" (are there ever any perfect lessons?), so what you are about to see may have a few elements that you or others could take issue with. Please remember this as you read on and, if you wish, take note of aspects of the lesson that you might question. Then compare these notes with the comments following the lesson description.

We take our seats in the rear of the classroom and observe the following sequence of activities.

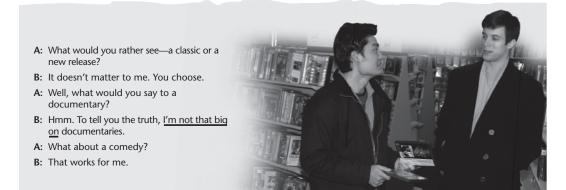
- 1. Ms. Choi (T) begins the 50-minute class hour on this Monday evening with some small talk commenting on the weather, her own weekend's activity hosting a family friend from Canada, and a movie that several students (Ss) saw (in English) over the weekend.
- 2. As she engages them in small talk, she marks attendance in her class roster.
- **3.** She then asks the Ss to think of some movies they have seen recently, either in English or subtitled. She asks them not to name any movies that have been dubbed (into Korean). Ss volunteer movie titles, somewhat hesitantly at first, but come up with a list that the T puts on the board:

Captain Phillips
Gravity
The Wind Rises (Kaze Tachinu)
The Amazing Spiderman 2
The Other Woman
Godzilla
Twelve Years a Slave
Guardians of the Galaxy
Frozen
Despicable Me 2
The Best Exotic Marigold Hotel
Endless Love

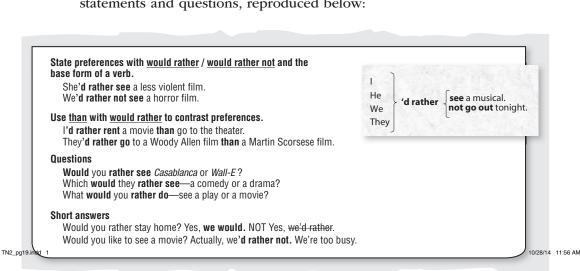
4. At this point the T stops and writes "Categories" on the board and then writes the following movie types or categories on the board:

> Categories Action Comedy Science Fiction Animated Drama Romance International

- **5.** She then asks Ss to volunteer what each word means. One by one, Ss slowly venture "definitions" for comedy, science fiction, and romance with synonyms such as "funny, comic, make me laugh" for the first, "future, fantasy" for the second, and "love" for the third. They seem to have difficulty defining others. Ss eventually fall into silence.
- **6.** Seeing that definitions may be too difficult for Ss to create, the T takes a different tack. She provides her own definitions verbally, and as some Ss nod their heads in apparent understanding, she says, "Okay, now, does everyone understand the meaning of each of these categories?" A few more heads nod, and the T moves on.
- 7. The T then says, "Now, take out a sheet of paper and write down the names of all the movies that are up on the board, and then, with a partner, decide what kind of movie each one is, and write the category beside the name of the movie." She quickly pairs up Ss. Ss write the movies down, and proceed to engage in the pair work. The T walks around listening and checking on the pairs.
- 8. Next, the T asks Ss to report the movie categories. There is some disagreement among pairs, and most thought some movies belonged to two categories (Captain Phillips, for example, was thought to be both action and drama).
- 9. Now, says the T, "I want you to turn to page 19 in your books and listen to a dialogue on my CD player. Just listen this first time." The following dialogue is then presented on the CD:



- **10.** Next, the T asks Ss to listen again with closed books, and this time, with pauses in between each line, Ss are asked to repeat the line chorally. This procedure is repeated twice.
- **11.** The T then asks Ss to turn back to page 18 of their textbook, in which examples are given for the grammatical construction *would rather* in both statements and questions. The T asks Ss to quickly skim the sample statements and questions, reproduced below:



- **12.** The T engages in some explanation of the structure, pointing out, for example, that the phrase "would rather" is similar to saying "prefer." She also provides a rough Korean translation of the construction, and gives a brief explanation in Korean before reverting back to English. Ss remain attentive but silent.
- **13.** Next, the T says, "Now I want all of you to take your lists of the movies that we discussed (the ones on the board) and make a grid like this":

Movie	Category	Would you rather see it?
Captain Phillips		
Gravity		
The Wind Rises (Kaze Tachinu)		
The Amazing Spiderman 2		
The Other Woman		
Mandela: Long Walk to Freedom		
Twelve Years a Slave		
Guardians of the Galaxy		
Frozen		
Despicable Me 2		
The Best Exotic Marigold Hotel		
Endless Love		

**14.** In the next few minutes the T explains the next task:

Class, now I want you to write in the category or categories of each movie. [pause while students write] Now, everyone stand up and move around the room and talk to as many people as you can. Choose two movies each time to compare, and ask your classmate, "Would you rather see—name one movie—or—name another movie?" Then, write the name of the person you talk to in the third column beside the movie they would rather see. Okay? Make sure your partner answers you in a complete sentence! [pause] So, your partner must say, "Yes, I'd rather see—your partner names one movie" or something like, "Actually, I don't care." Does everyone understand? [Ss look a little confused, so the T translates the directions into Korean and then models in English as follows]:

Kyung-mi, you would say to Nam-hee, "Would you rather see *Gravity* or Endless Love?" Nam-hee, you might answer, "I'd rather see *Gravity*." Kyung-mi, then you would write the name of Nam-hee in the second column by *Gravity*. Then Nam-hee, you can ask Kyung-mi a similar question, and write the answer down. Then you move on to a new partner. Okay?

But, listen carefully! If you don't have a preference, just answer, "It doesn't matter to me." And in that case pick another pair of movies to compare until your partner gives you a definite preference. [pause] Okay, do you understand now?

**15.** After a little more clarification in Korean, Ss nod in agreement, and the T tells them to start their multiple interviews. This exercise lasts for about 15 minutes as Ss enthusiastically engage in the task.

- **16.** When the T calls them back together, she tallies the number of students who responded affirmatively to each movie, and in an unscientific poll, announces what appears to be their favorite movie. "It's a tie between *Gravity* and *The Best Exotic Marigold Hotel*!"
- 17. With the time that's left (about 5 minutes) the T asks Ss to complete the grammar practice exercise on page 19 in which they write responses to 6 questions or statements, such as "I'd love to see a drama tonight" and "Would you like to see a comedy?" Their responses range from "I'd rather not" and "It doesn't matter to me" to "Actually, I'd rather see an action movie."
- **18.** As time runs out, and students gather papers together to exit the classroom, the T tells Ss to complete their written exercise as homework, and to try to see an English movie sometime before the next class (in one week's time).

#### ANALYZING THE LESSON

You've just observed a relatively effective class hour in which the teacher competently planned a lesson around a textbook lesson, managed most segments of the hour without major problems, and carried out the activities with some warmth and enthusiasm. This may seem like a simple accomplishment, but let's think about the preparation, classroom management, and intuitive decisions that lie "behind the scenes."

What you have just witnessed is the product of a teacher's experience and intuition grounded in reasonably sound principles of learning and teaching. For every tiny moment of that classroom hour, certain choices were made, choices that may or may not be justified by research on second language learning and teaching. Think about those choices as you contemplate the numerous pedagogical questions that arise out of each numbered "statement" that follows.

- 1. Why the small-talk (vs. just getting straight to the lesson)? What teaching principle justifies such an opening? Why did the T comment on a movie that students saw on the weekend as part of the small talk? How long should such chatter continue?
- **2.** Why did the T mark attendance while engaging in the small talk? It apparently didn't interfere with the small talk—how did the T manage to do two things at once? Why didn't she just call out names and have Ss say "here"? Is there another way to check attendance more interactively, involving student responses?
- **3.** The textbook began with the dialogue (see #9) that this T chose to insert later. Why do you suppose she didn't start with that dialogue? Was her choice a better segue from the initial small talk that began the class? What purpose was served by asking Ss to come up with names of movies themselves at the outset? Why didn't the T just provide a list of her own?

- And if she simply wants names of movies, why restrict the list to movies in English? What purpose did that serve? She chose to write the names of movies on the board—what purpose did that list serve?
- **4.** Here she initiated the names of the categories. What would have happened if she had asked the Ss to create that list on their own? The title of this lesson, indicated in the textbook, is "Discuss preferences for movie genres." Why do you think that the T wrote "categories" on the board instead of the term "genres"?
- 5. Why did the T ask Ss for definitions? Wouldn't it be more efficient for the T to provide them? What purpose was served by urging them to create their own definitions? When Ss had some difficulty with defining, they tended to become more silent. Why was that? Was it a good idea for the T to ask Ss individually to come up with definitions of the words?
- **6.** At this point it was apparent that T felt the task was over Ss' heads what led her to that determination? Was it a good idea to switch to providing definitions herself at that point? She then asked if everyone understood, and after seeing some heads nodding affirmatively, she assumed they understood. Is such a question appropriate in this situation? Do you think the Ss really understood? What alternatives might she have employed to carry out that informal assessment?

Notice, before you move on, that each question implies that a choice was exercised by the teacher. Among dozens of possibilities for teaching this lesson on movies, categories, and the would rather construction, Ms. Choi has chosen, either consciously or subconsciously, a particular set of activities, a particular order, and a particular tone for each. A relatively straightforward lesson is supported by a plethora of principles of learning and teaching. To further complicate matters, some of those principles are disputable. For example, when should a teacher simply give information to Ss (#6) versus urging "discovery learning" by the Ss? The context does not always clearly dictate the resolution.

- 7. She now sets in motion some pair work for Ss. This exercise did not come from the textbook; it was her own innovation, only distantly resembling one in the textbook. Why do you suppose she chose not to follow the book here? What would be an ideal seating arrangement for doing such pair work? What should the T consider for pairing up students for a classroom task? Were her pair work directions clear? Some teacher guidelines suggest modeling such pair work—why didn't she do so? What do you suppose she was listening for as she walked around the classroom during this pair work? Do you think any Ss spoke Korean during the pair work? If so, what might the T have said or done?
- 8. What purpose did the reporting and processing serve? When there was disagreement on which category a movie belonged to, what do you think she did? What would you have done?

- 9. The T chose at this point to play the opening dialogue for the lesson. Did the background of the first 10–15 minutes of class provide enough context and interest for the Ss? What advantages and disadvantages do professionally recorded audio sound bites offer in a classroom in this context? The dialogue isn't terribly exciting; is that okay for the purposes of this lesson? What do you think of the T's pre-listening instruction for the Ss? Is there anything the T could have said or done differently before playing the CD?
- **10.** Choral drilling is a commonly used technique in language teaching. Was it appropriate and useful here for this particular group of Ss? How do you think the T mentally justified its use? Why didn't the drill continue for several more repetitions?
- **11.** This is one of the moments in the lesson that the T turns Ss' focus to form—particularly grammatical structure. Does the textbook segment (from page 18 of the book) sufficiently explain the structure?
- 12. Is the T's explanation justified at this point? Or should Ss just intuitively get a "feel" for the would rather structure? Could the T have done anything differently to help Ss understand the meaning of the target form? And what do you think about providing some explanation, as the T did, in Korean? Why did she choose to so then, and was the language switch justified? What would be the role of using Ss' L1 in this particular situation? She seemed to be "lecturing" to Ss here; should she have asked explicitly for some kind of response from the Ss? Or should they have had some more choral or quasi-communicative practice at this point?
- **13.** The grid is an adaptation of a similar one in the textbook, but the T added the feature of using it in face-to-face interviews. Why did she choose to have another communicative activity here instead of following the textbook's suggestion of having Ss listen to some movie reviews on the CD and write in their recommendations?
- **14.** The whole-class mingling activity seems simple enough on the face of it, but Ss had a little difficulty initially figuring out the process. Were the T's directions sufficient and clear, once she was able to follow up after the looks of confusion? Was her use of the L1 appropriate and useful here? What could she have done to make this stage of the activity clearer?
- **15.** What is the objective of this activity? It's clear what Ss are being asked to do: frame questions, respond to them, and record the responses. They seemed enthusiastic about the activity—why? Why was an activity with fairly routine grammatical practice met with enthusiasm? Were those 15 minutes put to good purpose?
- **16.** Why do you think the T tallied Ss' responses? Did the informal tally serve the objectives of the activity or simply offer some interest? What purpose was served by announcing the result of the tally: the most popular movie?

- 17. It's possible that this last activity was squeezed into too short a time frame. Was that okay? When a T runs out of time at the end of a lesson, what should he or she do? What purpose did a writing activity (as opposed to the other three skills) serve here?
- **18.** Sometimes these last-second comments are lost in the shuffle of students getting ready to leave the classroom. Was some purpose nevertheless accomplished? When the T asked Ss to see an English movie as "homework," should she have given some guidance to them about what to do while seeing the movie?

A final question: As you look back over the lesson you've just observed, do you think the initial objectives were accomplished? Is there anything you think you might have done differently? Remember, you're dropping in on a class that is ongoing, so it may not be possible to completely judge the effectiveness of this lesson without the context of preceding and following lessons.

You've now skimmed through some of the many questions that one could ask about why certain choices were made about how to teach this lesson. Some of the answers are relatively standard, with few disagreements. Other answers would find even the best of teachers arguing the merits and demerits of the teacher's choices. But the answers to all these questions can be found, in one form or another, in the huge stockpile of second language acquisition research and collective experience of language teachers around the world. And many those answers will appear in the chapters ahead of you in this book.

Your goal, as you continue this journey, is to make the connections between research/theory/principles, on the one hand, and classrooms/ teaching/practice on the other. By making those connections as you learn to teach, you will perhaps avoid some of the pitfalls of haphazard guesswork and instead engage in teaching that is informed by research and theory, or put another way, teaching by principles.

#### FOR THE TEACHER: ACTIVITIES (A) & DISCUSSION (D)

1. (A) A good activity for the beginning of a course on teaching methodology is to ask the members of small groups of three or four to talk about who was the "best" teacher they ever had. In the process, each should specify why that teacher was the best. As each group reports back to the whole class, make a chalkboard list of such reasons, which should reveal some attributes for all to emulate. (This activity also serves the purpose of (a) getting students to talk early on, and (b) giving students in the class a chance to get to know each other. To that end, group reports could include brief introductions of group members.)

- **2. (A)** On page 8, it was noted that teachers are constantly making *choices* in the course of a class hour. Assign to pairs two or three of the numbered items through #18. Ask them talk about (a) what the teacher chose to do, (b) why she made that choice, and (c) what alternative choices she could have made. Make sure they refer to the second matched set of items in which certain questions were posed, and try to answer the questions. Ask the pairs to report their conclusions to the whole class, and encourage others in the class to ask questions.
- **3. (D)** If it's feasible to do so, arrange for your students to observe an L2 class in a convenient location. Alternatively, show a video of a class. At this stage, try asking them to observe the class without a checklist or agenda, and ask them to just get a feel for the *dynamics* of the classroom. If, as they observe, some questions come up about why the teacher made certain choices, ask them to jot down those questions. After all have had a chance to make this observation, ask them to describe what they saw and what questions occurred to them as they observed.
- **4. (D)** As an extra-class assignment, ask students to find some currently popular textbooks in EAL (or other L2) and spend some time leafing through them, without a specific agenda—just noting things that they like and don't like about each. Ask them to share their impressions with the rest of the class.
- **5. (A)** An alternative to #4 above is to secure enough copies of various L2 textbooks from whatever sources your institution may have. Distribute a different textbook to each of however many pairs are feasible in your class size. Ask the pairs to brainstorm features that they like and dislike, and to report these to the rest of the class. Some possible features for them to observe (you could list these on the board or distribute them in a small handout): layout, illustrations, color, attractiveness, exercises, adequate small group work, stimulation of authentic communication, distribution of focus on form (grammar, vocabulary, etc.) versus focus on meaning/communication. You might add your own features. Ask a few of the pairs to report to the rest of the class on the *ease* or *difficulty* of evaluating a textbook.

#### FOR YOUR FURTHER READING

Brown, H. D. (2014). *Principles of language learning and teaching* (6th ed.). White Plains, NY: Pearson Education.

This course in second language acquisition (SLA) is a comprehensive survey of issues and principles of SLA as they apply to language teaching. It is designed as a recommended textbook to accompany or precede *Teaching by Principles*.

Celce-Murcia, M., Brinton, D., & Snow, A. M. (Eds.). (2014). Teaching English as a second or foreign language (4th ed.). Boston, MA: National Geographic Learning.

We recommend referring to this anthology of 40 chapters on L2 teaching methodology, including current summaries of research on key topics in SLA. It could serve as a useful companion volume to this one.

Saslow, J., & Ascher, A. (2011). Top notch: English for today's world. White Plains, NY: Pearson Education.

This text, referred to in the current chapter, is one of many possible samples of courses that would be useful to look at. If you are not familiar with how such courses are organized and presented, skimming through a course like this will give you a backdrop for the chapters to follow here in Teaching by Principles.