


Nutrition Therapy & Pathophysiology

FOURTH EDITION



Aids to Calculation

Conversion Factors

A conversion factor is a fraction in which the numerator (top) and the denominator (bottom) express the same quantity in different units. For example, 2.2 pounds (lb) and 1 kilogram (kg) are equivalent; they express the same weight. The conversion factors used to change pounds to kilograms and vice versa are:

$$\frac{1 \text{ kg}}{2.2 \text{ lb}}$$
 and $\frac{2.2 \text{ lb}}{1 \text{ kg}}$.

Because a conversion factor equals 1, measurements can be multiplied by the factor to change the *unit* of measure without changing the *value* of the measurement. To change one unit of measurement to another, use the factor with the unit you are seeking in the numerator (top) of the fraction.

Example 1 Convert the weight of 130 pounds to kilograms.

• Choose the conversion factor in which the kilograms are on top and multiply by 130 pounds:

$$\frac{1 \text{ kg}}{2.2 \text{ lb}} \times 130 \text{ lb} = \frac{130 \text{ kg}}{2.2} = 59 \text{ kg}.$$

Example 2 Consider a 4-ounce (oz) hamburger that contains 7 grams (g) of saturated fat. How many grams of saturated fat are contained in a 3-ounce hamburger?

Because you are seeking grams of saturated fat, the conversion factor is:

$$\frac{7 \text{ g saturated fat}}{4 \text{ oz hamburger}}.$$

• Multiply 3 ounces of hamburger by the conversion factor:

3 oz hamburger
$$\times \frac{7 \text{ g saturated fat}}{4 \text{ oz hamburger}} = \frac{3 \times 7}{4} = \frac{21}{4} =$$

5 g saturated fat (rounded off).

Percentages

A percentage is a comparison between a number of items (perhaps the number of kcalories in your daily energy intake) and a standard number (perhaps the number of kcalories used for Daily Values on food labels). To find a percentage, first divide by the standard number and then multiply by 100 to state the answer as a percentage (percent means "per 100").

Example 3 Suppose your energy intake for the day is 1500 kcalories (kcal): What percentage of the Daily Value (DV) for energy does your intake represent? (Use the Daily Value of 2000 kcalories as the standard.)

- Divide your kcalorie intake by the Daily Value:
 1500 kcal (your intake) ÷ 2000 kcal (DV) = 0.75.
- Multiply your answer by 100 to state it as a percentage: $0.75 \times 100 = 75\%$ of the Daily Value.

Example 4 Sometimes the percentage is more than 100. Suppose your daily intake of vitamin C is 120 milligrams (mg) and your RDA (male) is 90 milligrams. What percentage of the RDA for vitamin C is your intake?

120 mg (your intake)
$$\div$$
 90 mg (RDA) = 1.33.
1.33 × 100 = 133% of the RDA.

Example 5 Sometimes the comparison is between a part of a whole (for example, your kcalories from protein) and the total amount (your total kcalories). In this case, the total is the number you divide by. If you consume 60 grams (g) protein, 80 grams fat, and 310 grams carbohydrate, what percentages of your total kcalories for the day come from protein, fat, and carbohydrate?

• Multiply the number of grams by the number of kcalories from 1 gram of each energy nutrient (conversion factors):

60 g protein
$$\times \frac{4 \text{ kcal}}{1 \text{ g protein}} = 240 \text{ kcal.}$$

80 g fat
$$\times \frac{9 \text{ kcal}}{1 \text{ g fat}} = 720 \text{ kcal}.$$

Milliequivalents to Milligrams

Cations		Anions	
Milliequivalents	Milligrams	Milliequivalents	Milligrams
1 mEq Potassium (K+)	39 mg	1 mEq Chloride (Cl ⁻)	35.5 mg
1 mEq Sodium (Na ²⁺)	23 mg	1 mEq Bicarbonate (HCO ₃ ⁻)	61 mg
1 mEq Calcium (Ca ²⁺)	20 mg	1 mEq Potassium (PO ₄ ³⁻)	31.67 mg
1 mEq Magnesium (Mg ²⁺)	12.2 mg		

The equivalent weight of an electrolyte is its molecular weight divided by its valence. Therefore, because the molecular weight of K⁺ is 39 and its valance is one, 39/1 is 39 grams. Milliequivalents would be 1/1000 of the equivalents or 39 milligrams. One milliequivalent of Na⁺ is 23 milligrams [(23 grams/1) divided by 1000].

310 g carbohydrate
$$\times \frac{4 \text{ kcal}}{1 \text{ g carbohydrate}} = 1240 \text{ kcal.}$$

• Find the total kcalories:

$$240 + 720 + 1240 = 2200$$
 kcal.

• Find the percentage of total kcalories from each energy nutrient (see Example 3):

Protein:
$$240 \div 2200 = 0.109 \times 100 = 10.9 =$$

11% of kcal.

Fat:
$$720 \div 2200 = 0.327 \times 100 = 32.7 =$$

33% of kcal.

Carbohydrate: $1240 \div 2200 = 0.563 \times 100 = 56.3 =$

56% of kcal.

Total: 11% + 33% + 56% = 100% of kcal.

In this case, the percentages total 100 percent, but sometimes they total 99 or 101 because of rounding—a reasonable estimate.

Ratios

A ratio is a comparison of two (or three) values in which one of the values is reduced to 1. A ratio compares identical units and so is expressed without units.

Example 6 Suppose your daily intakes of potassium and sodium are 3000 milligrams (mg) and 2500 milligrams, respectively. What is the potassium-to-sodium ratio?

• Divide the potassium milligrams by the sodium milligrams:

$$3000 \text{ mg potassium} \div 2500 \text{ mg sodium} = 1.2.$$

The potassium-to-sodium ratio is 1.2:1 (read as "one point two to one" or simply "one point two"), which means there are 1.2 milligrams of potassium for every 1 milligram of sodium. A ratio greater than 1 means that the first value (in this case, potassium) is greater than the second (sodium). When the ratio is less than 1, the second value is larger.

Weights and Measures

LENGTH

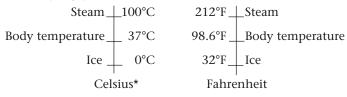
1 meter (m) = 39 in.

1 centimeter (cm) = 0.4 in.

1 inch (in) = 2.5 cm.

1 foot (ft) = 30 cm.

TEMPERATURE



- To find degrees Fahrenheit (°F) when you know degrees Celsius (°C), multiply by 9/5 and then add 32.
- To find degrees Celsius (°C) when you know degrees Fahrenheit (°F), subtract 32 and then multiply by 5/9.

VOLUME

1 liter (L) = 1000 mL, 0.26 gal, 1.06 qt, or 2.1 pt.

1 milliliter (mL) = 1/1000 L or 0.03 fluid oz.

1 gallon (gal) = 128 oz, 8 c, or 3.8 L.

1 quart (qt) = 32 oz, 4 c, or 0.95 L.

1 pint (pt) = 16 oz, 2 c, or 0.47 L.

1 cup (c) = 8 oz, 16 tbs, about 250 mL, or 0.25 L.

1 ounce (oz) = 30 mL.

1 tablespoon (tbs) = 3 tsp or 15 mL.

1 teaspoon (tsp) = 5 mL.

WEIGHT

1 kilogram (kg) = 1000 g or 2.2 lb.

1 gram (g) = 1/1000 kg, 1000 mg, or 0.035 oz.

1 milligram (mg) = 1/1000 g or $1000 \mu g$.

1 microgram (μg) = 1/1000 mg.

1 pound (lb) = 16 oz, 454 g, or 0.45 kg.

1 ounce (oz) = about 28 g.

ENERGY

1 kilojoule (kJ) = 0.24 kcal.

1 millijoule (mJ) = 240 kcal.

1 kcalorie (kcal) = 4.2 kJ.

1 g carbohydrate = 4 kcal = 17 kJ.


1 g fat = 9 kcal = 37 kJ.

1 g protein = 4 kcal = 17 kJ.

1 g alcohol = 7 kcal = 29 kJ.

^{*}Also known as centigrade.

Nutrition Therapy and Pathophysiology FOURTH EDITION



Marcia Nahikian Nelms

The Ohio State University

Kathryn Sucher

San Jose State University

Kristen Roberts

The Ohio State University

Holly Estes Doetsch

The Ohio State University

Sarah Rusnak

The Ohio State University

Georgianna Sergakis

The Ohio State University

Melissa Hansen-Petrik

The University of Tennessee-Knoxville

Roschelle A. Heuberger

Central Michigan University



Nutrition Therapy and Pathophysiology, Fourth Edition

Marcia Nahikian Nelms, Kathryn P. Sucher

Product Director: Thais Alencar

Product Manager: Courtney Heilman

Product Assistant: Lauren Monz Marketing Manager: Julie Nusser

Learning Designer: Miriam Myers

Content Manager: Oden Connolly

Art Director: Helen Bruno

Text Designer: Jeanne Schreiber

Cover Designer: Jeanne Schreiber

Cover Image: Super food mix

slices – iStock.com/lindavostrovska; scale & measuring tape – docent/ ShutterStock.com; red stethoscope – iStock.com/Rinelle; blackberries, cranberries, raspberries, blueberries – iStock.com/Azure-Dragon; prescription

pad - iStock.com/studiocasper

Production Service: Lumina Datamatics

Photo Researcher: Lumina Datamatics
Text Researcher: Lumina Datamatics

Compositor: Lumina Datamatics

© 2020, 2016 Cengage Learning, Inc.

Unless otherwise noted, all content is © Cengage.

ALL RIGHTS RESERVED. No part of this work covered by the copyright herein may be reproduced or distributed in any form or by any means, except as permitted by U.S. copyright law, without the prior written permission of the copyright owner.

For product information and technology assistance, contact us at Cengage Customer & Sales Support, 1-800-354-9706 or support.cengage.com.

For permission to use material from this text or product, submit all requests online at **www.cengage.com/permissions.**

Library of Congress Control Number: 2018965075

ISBN: 978-0-357-04171-0

Cengage

20 Channel Center Street Boston, MA 02210 USA

Cengage is a leading provider of customized learning solutions with employees residing in nearly 40 different countries and sales in more than 125 countries around the world. Find your local representative at **www.cengage.com**.

Cengage products are represented in Canada by Nelson Education, Ltd.

To learn more about Cengage platforms and services, register or access your online learning solution, or purchase materials for your course, visit **www.cengage.com**.

Printed in the United States of America Print Number: 01 Print Year: 2020

Dedication

For my husband Jerry, my children: Taylor, Eva, Emory, Marialejandra, my grandchildren: Campbell and Andrea—you are the light of my life.

Marcia Nahikian-Nelms

For my supportive and loving husband Peter, and my son Alexander *Kathryn Sucher*

Brief Table of Contents

PART 1

The Role of Nutrition Therapy in Health Care

1 Role of the Registered Dietitian Nutritionist in the Health Care System 2

PART 2

The Nutrition Care Process

- 2 Overview: The Nutrition Care Process 18
- 3 Nutrition Assessment: Foundation of the Nutrition Care Process 38
- 4 Nutrition Intervention, Nutrition Monitoring and Evaluation 76
- 5 Enteral and Parenteral Nutrition Support 92
- 6 Nutrition Informatics and Documentation of the Nutrition Care Process 123

PART 3

Introduction to Pathophysiology

- 7 Fluid and Electrolyte Balance 138
- 8 Acid-Base Balance 159
- 9 Cellular and Physiological Response to Injury: The Role of the Immune System 171
- 10 Nutritional Genomics 208
- 11 Pharmacology 234

PART 4

Nutrition Therapy

- **12** Diseases and Disorders of Energy Imbalance 254
- 13 Diseases of the Cardiovascular System 296
- **14** Diseases of the Upper Gastrointestinal Tract 342
- **15** Diseases of the Lower Gastrointestinal Tract 379
- **16** Diseases of the Liver, Gallbladder, and Exocrine Pancreas 435
- 17 Diseases of the Endocrine System 477
- 18 Diseases of the Renal System 529
- **19** Diseases of the Hematological System 568
- **20** Diseases and Disorders of the Neurological System 603
- 21 Diseases of the Respiratory System 641
- 22 Metabolic Stress and the Critically III 674
- 23 Neoplastic Disease 701
- **24** Diseases of the Musculoskeletal System 727
- 25 Metabolic Disorders 751

APPENDICES A-1

GLOSSARY G-1

INDEX I-1

Table of Contents

PART 1

The Role of Nutrition Therapy in Health Care

- 1 Role of the Registered Dietitian Nutritionist in the Health Care System 2
- 1.1 Introduction 3
- 1.2 The Registered Dietitian Nutritionist in Clinical Practice 3

The Role of the Registered Dietitian Nutritionist 3 Scope of Practice 3

The Clinical Nutrition Team 5

- 1.3 Other Health Professionals—Interdisciplinary Teams 8
- 1.4 Health Care Services and Reimbursement for Medical Nutrition Therapy (MNT) 10
- 1.5 Developing Clinical Skills and Professional Performance 11

Specific Knowledge Base 11

Experience 12

Medical Problem Solving 12

Evidence-Based Dietetics Practice (EBP) 12

Problem Solving 12

Decision Making 13

Diagnostic Reasoning 13

Attitudes 13

Standards 13

Levels of Clinical Practice 14

1.6 Conclusion 14

PART 2

The Nutrition Care Process

- Overview: The Nutrition Care Process 18
- 2.1 Improving Health and Nutritional Status through Nutrition Care 19

Health Status 19

Nutritional Status 19

2.2 Purpose of Providing Nutrition Care 20

2.3 The AND's Standardized NCP 21

Standardized Nutrition Language 21

Use of the NCP to Improve Quality of Care 21

Critical Thinking 22

2.4 Big Picture of Nutrition Care: The Model 22

Central Core 22

Two Outer Rings 23

Supportive Systems: Screening and Referral System and Outcomes Management System 23

2.5 Steps of the NCP 25

Step 1: Nutrition Assessment 25

Obtain and Verify Appropriate Data 25

Cluster and Organize Assessment Data 26

Evaluate the Data Using Reliable Standards 26

Step 2: Nutrition Diagnosis 27

PES Statements 28

Criteria for Evaluating PES Statements 29

Relationship of Nutrition Diagnosis to the Other Steps of the NCP 29

Step 3: Nutrition Intervention 31

Prioritize the Nutrition Diagnoses 31

Write the Nutrition Prescription 31

Set Goals 31

Select the Nutrition Intervention 31

Implement the Nutrition Intervention 32

Step 4: Nutrition Monitoring and Evaluation 32

Monitor Progress 32

Measure Outcomes 32

Evaluate Outcomes 33

- 2.6 Documentation 33
- 2.7 Conclusion 33
- 3 Nutrition Assessment: Foundation of the Nutrition Care Process 38
- 3.1 Introduction 39
- 3.2 Nutritional Status 39

3.3 An Overview: Nutrition Assessment and Screening 40

Subjective and Objective Data 40

Subjective Data Collection 41

Client History 41

Information Regarding Education, Learning, and

Motivation 43

Tools for Data Collection 44

3.4 Food- and Nutrition-Related History 45

Nutrition Care Indicator: Twenty-Four-Hour Recall 45 Nutrition Care Indicator: Food Record/Food Diary 46

Nutrition Care Indicator: Food Frequency 46
Nutrition Care Indicator: Observation of Food

Intake/"Calorie Count" 49

3.5 Evaluation and Interpretation of Dietary Analysis Information 49

Nutrition Care Criteria: Evaluation and Interpretation Using the U.S. *Dietary Guidelines* 49

Nutrition Care Criteria: Evaluation and Interpretation Using the USDA MyPlate Tools 49

Nutrition Care Criteria: Evaluation and Interpretation Using Choose Your Foods: Food Lists for Diabetes/

Weight Management 49

Nutrition Care Criteria: Evaluation and Interpretation Using Individual Nutrient Analysis 49

Web-based Dietary Analysis 50

Nutrition Care Criteria: Evaluation and Interpretation Using Dietary Reference Intakes and Daily Values 50

3.6 Anthropometric/Body Composition Measurements 51

Anthropometrics 51

Nutrition Care Indicator: Height/Stature/Length 51

Nutrition Care Indicator: Weight 53

Nutrition Care Criteria: Evaluation and Interpretation of Height and Weight in Infants and Children 53

Growth Charts 53
Body Mass Index 53

Nutrition Care Criteria: Evaluation and Interpretation of Height and Weight in Adults 53

Usual Body Weight 53

Percent Usual Body Weight and Percent Weight

Change 55

Reference Weights 55

Body Mass Index 55

Waist Circumference 55

Body Composition 55

Nutrition Care Indicator: Skinfold Measurements 56

Nutrition Care Criteria: Interpretation and Evaluation of

Skinfold Measurements 57

Nutrition Care Indicator: Bioelectrical Impedance

Analysis (BIA) 58

Nutrition Care Criteria: Interpretation and Evaluation of

BIA Measurements 58

Nutrition Care Indicator: Hydrostatic (Underwater)

Weighing 58

Nutrition Care Indicator: Dual Energy X-Ray

Absorptiometry 59

Nutrition Care Indicator: Ultrasound 59 Nutrition Care Indicator: Air Displacement

Plethysmography 59

3.7 Biochemical Assessment and Medical Tests and Procedures 60

Protein Assessment 60

Somatic Protein Assessment 60 Visceral Protein Assessment 61

Immunocompetence Assessment 63

Nutrition Care Indicator: Total Lymphocyte Count (TLC) 63

Nutrition Care Indicators for Hematological

Assessment 63

Hemoglobin (Hgb) 63

Hematocrit (Hct) 63

Mean Corpuscular Volume (MCV) 64

Mean Corpuscular Hemoglobin (MCH) 64

Mean Corpuscular Hemoglobin Concentration (MCHC) 64

Ferritin 64

Transferrin Saturation 64

Protoporphyrin 64

Serum Folate 64

Serum B₁₂ 64

Vitamin and Mineral Assessment 64

Other Labs with Clinical Significance 64

3.8 Nutrition Care Criteria: Nutrition-Focused Physical Findings 65

3.9 Nutrition Care Criteria: Functional Assessment 65

3.10 Nutrition Care Criteria: Energy and Protein Requirements 67

Measurement of Energy Requirements 67

Estimation of Energy Requirements 68

Energy Requirements Based on DRI 69

Activity Factor 69

Stress Factors 70

Measurement of Protein Requirements 70

Estimation of Protein Requirements 70

RDA for Protein 70

Protein Requirements in Metabolic Stress, Trauma, and Disease 70

3.11 Interpretation of Assessment Data: Nutrition Diagnosis 71

3.12 Conclusion 71

4 Nutrition Intervention, Nutrition Monitoring and Evaluation 76

4.1 Introduction 77

4.2 Nutrition Prescriptions 78

4.3 Food and/or Nutrient Delivery (Oral Diets) 79

Modification of Meals and Snacks 79

Supplements 81

Medical Food Supplements 81

Modified Beverages and Foods 82

Vitamin and Mineral Supplements 82

Bioactive Substance Management 83

Feeding Assistance and Feeding Environment 83 Nutrition-Related Medication Management 83

4.4 Nutrition Education 84

4.5 Nutrition Counseling 85

Counseling Skills 85

Theoretical Basis/Approach for Nutrition Counseling 87 Counseling Strategies 87

4.6 Coordination of Nutrition Care 89

4.7 Nutrition Monitoring and Evaluation 89

4.8 Conclusion 90

5 Enteral and Parenteral Nutrition Support 92

5.1 Introduction: Planning and Implementation of Nutrition Interventions with Enteral and Parenteral Nutrition Support 93

5.2 Enteral Nutrition 94

Indications 94

GI Access 95

Formulas 98

Protein 99

Carbohydrate 99

Lipid 100

Vitamins/Minerals 100

Fluid and Nutrient Density 101

Regulation of Enteral Formula Manufacture 102

Cost 102

Feeding Initiation and Advancement 102

Feeding Delivery Methods 102

Equipment 102

Nutrition Assessment and Intervention: Determination of

the EN Prescription 103

Monitoring and Evaluation: Complications 104

Tube-Related Complications 105

GI Complications 105

Aspiration 107

Dehydration 107

Electrolyte Imbalances 107

Underfeeding or Overfeeding 107

Hyperglycemia 108

Refeeding Syndrome 108

5.3 Parenteral Nutrition 108

Indications 110

Venous Access Devices 110

Short-Term VADs 111

Long-Term VAD 111

Solutions 112

PN Substrates 112

Protein 112

Carbohydrate 113

Lipid 113

Electrolytes 113

Vitamins and Minerals 114

Medications 114

Nutrition Assessment and Intervention: Determination of

the PN Prescription 115

Administration 115

Monitoring and Evaluation: Complications 115

5.4 Special Considerations 118

Transitional Feedings 118

Home PN 118

5.5 Initiation of Home PN 118

Monitoring Home PN 118

PN Product Shortages 119

Clinical Ethics 119

5.6 Conclusion 119

6 Nutrition Informatics and Documentation of the Nutrition Care Process 123

6.1 Introduction 124

Brief History of Nutrition Informatics 124

ANDHII 124

Electronic Clinical Quality Measure—Electronic Clinical

Quality Measure 125

Standardized Terminology 125

6.2 Charting: Documentation of the NCP 126

Standardized Language and Medical Abbreviations 127

Problem-Oriented Medical Records 127

Organization of Nutrition Documentation 128

SOAP 128

Problem, Etiology, Signs/Symptoms Statements (PES) 129

Assessment, Diagnosis, Intervention, and Monitoring and Evaluation (ADIME) 129

IER Notes 129

FOCUS Notes 129

PIE Notes 129

Charting by Exception (CBE) 130

Keeping a Personal Medical Notebook 130

Guidelines for All Charting 131

Confidentiality 132

6.3 Beyond Charting: An Overview of Writing in the Profession 132

The Functions, Contexts, Parts, and Processes of Writing 132

Rhetorical Norms 132

Levels of Discourse 132

Steps in the Writing Process 133

Reporting Your Own Research 133

6.4 Conclusion: Your Ethos—Establishing Expertise 133

PART 3

Introduction to Pathophysiology

7 Fluid and Electrolyte Balance 138

7.1 Introduction 139

7.2 Normal Anatomy and Physiology of Fluids and Electrolytes 139

Total Body Water 139

Fluid Compartments 140

Movement of Fluid between Blood and Interstitial Spaces 140

Movement between Extracellular Fluid and Intracellular Fluid 140

Total Body Water Balance 141

Fluid Intake 141

Fluid Output 142

Fluid Requirements 142

7.3 Body Solutes 143

Types of Solutes 143

Distribution of Electrolytes 143

Movement of Solutes 143

Electrolyte Requirements 143

7.4 Physiological Regulation of Fluid and Electrolytes 144

Thirst Mechanism 144

Renal Function 144

Hormonal Influence: Renin-Angiotensin-Aldosterone

System and Arginine Vasopressin 144

Electrolyte Regulation 144

Sodium 144

Potassium 144

Calcium and Phosphorus 145

7.5 Disorders of Fluid Balance 145

Alterations in Volume 146

Hypovolemia 146

Hypervolemia 147

Alterations in Osmolality 147

Sodium Imbalances 148

Hyponatremia 148

Hypernatremia 150

Potassium Imbalances 151

Hypokalemia 151

Hyperkalemia 152

Chloride and Acetate 153

Calcium Imbalances 153

Hypocalcemia 153

Hypercalcemia 154

Phosphorus Imbalances 154

Hypophosphatemia 154

Hyperphosphatemia 154

Magnesium Imbalances 154

Hypomagnesemia 155

Hypermagnesemia 155

7.6 Conclusion 155

8 Acid-Base Balance 159

8.1 Introduction 160

8.2 Basic Concepts: Acids, Bases, and Buffers 160

Acids 160

Acids 100

Bases 160

Buffers 160 pH 161

Terms Describing pH 161

8.3 Regulation of Acid-Base Balance 161

Chemical Buffering 161

The Bicarbonate-Carbonic Acid Buffer System 161

Other Chemical Buffer Systems 161

Respiratory Regulatory Control 162

Renal Regulatory Control 163

Control of Hydrogen and Bicarbonate lons 163

Other Renal Regulatory Controls 164

Effect of Acid and Base Shifts on Electrolyte Balance 164

Assessment of Acid-Base Balance 165

Acid-Base Disorders 165

Respiratory Acidosis 165

Etiology 166

Pathophysiology 166

Clinical Manifestations 166

Treatment 166

Respiratory Alkalosis 166

Etiology 166

Pathophysiology 166

Clinical Manifestations 167

Treatment 167

Metabolic Acidosis 167

Etiology 167

Pathophysiology 168

Clinical Manifestations 168

Treatment 168

Metabolic Alkalosis 168

Etiology 168

Pathophysiology 168

Clinical Manifestations 169

Treatment 169

Mixed Acid-Base Disorders 169

Assessment of Acid-Base Disorders 169

8.4 Conclusion 169

9 Cellular and Physiological Response to Injury: The Role of the Immune System 171

9.1 Introduction 174

9.2 The Disease Process 174

9.3 Cellular Injury 175

Mechanisms of Cellular Injury 175

Cellular Response to Injury 176

Cellular Accumulations 176

Cellular Alterations in Size and Number 176

Cellular Injury from Infection 177

Types of Microorganisms 178

Course of Infection 178

Cellular Death 178

Host Resistance to Infectious Cellular Injury 178

9.4 Preventing Transmission of Infection 179

9.5 Foundations of the Immune System 180

Organs of the Immune System 180

Cells of the Immune System 181

Monocytes and Macrophages 181

Leukocytes 182

Other Cells Derived from the Myeloid Stem Cell 182

Lymphocytes 182

Major Histocompatibility Complex/Human Leukocyte Antigens 182

Communication between Immune Cells 183

Complement 183

Cytokines 183

9.6 The Immune Response 184

Innate and Adaptive Immunity 184

Innate Immune Response 184

Inflammation and Healing 184

Nutrition and Wound Healing 188

Adaptive Immune Response 191

9.7 Autoimmunity 194

9.8 Attacking Altered and Foreign Cells: Tumors and Transplants 196

Tumor Immunology 196

Transplantation Immunology 196

Transplant Rejection 196

Matching 196

Immunosuppression 197

Transplantation of Specific Organs and Tissues 197

9.9 Immunization 197

Passive Immunity 197

Active Immunization 198

Types of Vaccines 198

9.10 Immunodeficiency 198

Malnutrition and Immunodeficiency 198

Inherited Immunodeficiencies 199

Acquired Immunodeficiencies 199

9.11 Hypersensitivity (Allergy) 199

Overview of Hypersensitivity 199

Definition Hypersensitivity 199

Epidemiology 199

Etiology: Classifications of Allergic Reactions 199

Pathophysiology 200

Medical Diagnosis and Treatment 200

Additional Medical Interventions 200

Delayed Hypersensitivity 200

Adverse Reactions to Food 200

Definition 200

Epidemiology 201

Etiology 201

Pathophysiology 201

Medical Diagnosis 202

Nutrition Therapy for Food Allergy 203

Nutrition Implications 203

Nutrition Assessment 203

Nutrition Diagnosis 203

Nutrition Intervention 203

9.12 Conclusion 206

10 Nutritional Genomics 208

10.1 Introduction 210

10.2 Nutritional Genomics: Nutrigenetics, Nutrigenomics, and Nutritional Epigenomics 211

10.3 An Overview of the Structure and Function of Genetic Material 213

Deoxyribonucleic Acid and Genome Structure 213
Translating the Message from DNA to Protein 215
Transcription and Translation 216

Genetic Variation 216

Inheritance 216

Single-Nucleotide Polymorphisms 218

Other Polymorphisms 218

Epigenetic Regulation 219

DNA Methylation 219

Histone Modification 219

The Epigenotype 220

Developmental Origins of Adult Disease 220

10.4 Genomics and Technology 221

10.5 Nutritional Genomics in Disease 222

Cancer 222

From Single-Gene Inherited Cancers to Gene-Nutrient Interactions 222

Variations in Xenobiotic Metabolism Influence Risk 222 MTHFR and ADH Polymorphisms Interact with Dietary Folate and Alcohol 223

Fruits and Vegetables 224

Obesity 224

Diabetes 226

Cardiovascular Disease 227

10.6 Nutritional Genomics and the Practice of Nutrition and Dietetics 228

Individual Genomic Testing in Practice 228 Evolving Knowledge and Practice Requirements for Dietitians 229

10.7 Conclusion 229

11 Pharmacology 234

- 11.1 Introduction to Pharmacology 235
- 11.2 Role of Nutrition Therapy in Pharmacotherapy 237
- 11.3 Drug Mechanisms 238
- 11.4 Administration of Drugs 239
- 11.5 Pharmacokinetics 239

Absorption of Drugs 239

Distribution of Drugs 240

Metabolism of Drugs 240

Excretion of Drugs 240

Alterations in Drug Pharmacokinetics 241

Altered GI Absorption 241

Altered Distribution 241

Altered Metabolism 241

Altered Urinary Excretion 242

How Foods and Drugs Interact 242

Effect of Nutrition on Drug Action 242

Effect of Nutrition on Drug Dissolution 242

Effect of Nutrition on Drug Absorption 242

Effect of Nutrition on Drug Metabolism 242

Effect of Nutrition on Drug Excretion 243

Nutritional Complications Secondary to

Pharmacotherapy 244

Drug Consequence: Effect on Nutrient Ingestion 244

Drug Consequence: Effect on Nutrient Absorption 244
Drug Consequence: Effect on Nutrient Metabolism 246

Drug Consequence: Effect on Nutrient Excretion 246

At-Risk Populations 246

Drug-Nutrient Interactions in the Older Adult 246

Drug-Nutrient Interactions in Nutrition Support 247

11.6 Nutrition Therapy 249

Nutritional Implications 249

Nutrition Assessment 249

11.7 Conclusion 251

PART 4

Nutrition Therapy

12 Diseases and Disorders of Energy Imbalance 254

12.1 Introduction 255

12.2 Energy Balance 256

Energy Intake 256

Energy Expenditure 256

Resting Energy Expenditure 256

Thermic Effect of Food 256

PA Energy Expenditure 257

Estimating and Measuring Energy Requirements 257

Equations 257

Indirect Calorimetry 258

Regulation of Energy Balance and Body Weight 258

Neurochemicals That Regulate Appetite and Food

Intake 259

Metabolic Activity of the Adipocyte and Adipose

Tissue 259

12.3 Overweight and Obesity 260

Assessment and Identification of Overweight and Obesity 260

Body Composition 260

Body Mass Index 260

Body Fat Distribution 261

Waist Circumference 263

Waist-to-Hip Ratio and Waist-to-Height Ratio 263

Epidemiology 263

Socioeconomic Status: Race, Gender, and Education 263

Adverse Health Consequences of Overweight and Obesity 263

Psychosocial and Emotional Consequences 263

Physiological Consequences 263

Type 2 Diabetes 263

Hypertension 264

Dyslipidemia 264

Hepatobiliary Disorders 264

Cancers 264

Reproductive Disorders 264

Etiology of Obesity 264

Additional Etiology 264

Genetic Effects on Body Weight 264

Obesogenic Factors 266

Physical, Social, Cultural, and Economic

Environment 267

Dietary Patterns, Food Choices, and Eating

Behaviors 267

Changes in PA 268

Sleep Patterns 270

Treatment of Overweight and Obesity 270

Evidence-Based Guidelines 270

Pharmacologic Treatment 270

Bariatric/Metabolic Surgical Interventions 272

Patient Selection 272

Preoperative care 274

Postoperative care 274

Nutrition Therapy for Overweight and Obesity 274

Nutrition Assessment 274

Client History 274

Anthropometric Measurements 274

Biochemical Indices and Laboratory Measurements 275

Food-/Nutrition-Related History 276

Nutrition Diagnosis 278

Nutrition Prescription 278

12.4 Nutrition Intervention 278

Weight-Loss Goals 278

Dietary Interventions 279

Physical Activity 281

Nutrition Counseling Strategies for Behavior Change 282

Underweight 283

Possible Nutrition Diagnoses 284

Underweight in Infants and Children 284

Nutrition Intervention 284

Monitoring/Evaluation 284

12.5 Eating Disorders 284

Diagnosis and Behavioral Manifestations 284

Anorexia Nervosa 285

Bulimia Nervosa 285

Binge Eating Disorder 285

Common Features 286

Epidemiology of Eating Disorders 287

Etiology of Eating Disorders 287

Complications of Eating Disorders 288

Health Complications of AN 288

Health Complications of BN 289

Health Complications of BEDs 289

Treatment of Eating Disorders 289

Medical Treatment 290

Behavioral/Psychotherapy Treatment 290

Nutrition Therapy 290

12.6 Conclusion 291

13 Diseases of the Cardiovascular System 296

13.1 Introduction 297

13.2 Anatomy and Physiology of the Cardiovascular System 298

The Heart 298

Electrical Activity of the Heart 298

Cardiac Cycle 298

Cardiac Function 299

Regulation of Blood Pressure 299

13.3 Hypertension 300

Epidemiology 301

Pathophysiology 301

Treatment 302

13.4 Nutrition Therapy for Hypertension 305

Nutrition Assessment 305

Nutrition Diagnosis 305

Nutrition Intervention 305

DASH—Dietary Approaches to Stop Hypertension 307

Weight Loss 307

Sodium 307

Alcohol 309

Potassium, Calcium, and Magnesium 309

Physical Activity 311

Smoking Cessation 312

13.5 Atherosclerosis 312

Definition 312

Epidemiology 312

Pathophysiology 313

Risk Factors 313

Family History 314

Age and Sex 314

Obesity 314

Dyslipidemia 314

Hypertension 315

Physical Inactivity 315

Diabetes Mellitus 315

Impaired Fasting Glucose and Metabolic Syndrome 315

Cigarette Smoke 315

Clinical Manifestations and Diagnosis 316

Medical Treatment 316

13.6 Nutrition Therapy for Atherosclerosis 316

Nutrition Assessment 316

Nutrition Diagnosis 318

Nutrition Intervention 319

Physical Activity 320

Saturated Fat 320

Trans Fatty Acids 320

Monounsaturated Fat 320

 Ω -3 (Omega-3) Fatty Acids: Linolenic Acid 320

Other Polyunsaturated Fatty Acids 321

Cholesterol 322

Fiber 322

Nuts 322

Plant/Sterols (Phytosterols) 322

Nutrition Education and/or Nutrition Counseling 322

Monitoring and Evaluation 322

13.7 Ischemic Heart Disease and Myocardial Infarction 323

Definition 323

Epidemiology 323

Pathophysiology 323

Clinical Manifestations 324

Medical Diagnosis 324

Treatment 325

13.8 Nutrition Therapy for Myocardial Infarction 325

Nutrition Intervention 325

13.9 Peripheral Arterial Disease 326

Definition 326

Epidemiology 326

Etiology 326

Pathophysiology 326

Clinical Manifestations, Medical Diagnosis, and Treatment 326

13.10 Heart Failure 326

Definition 326

Epidemiology 326

Etiology 326

Pathophysiology 326

Clinical Manifestations 328

Treatment 328

13.11 Nutrition Therapy for Heart Failure 328

Nutrition Assessment and Diagnosis 330

Nutrition Intervention 330

Sodium 330

Energy and Protein 330

Fluid 330

Drug-Nutrient Interactions 331

Nutrition Support Recommendations in

Heart Failure 332

13.12 Medical Procedures for Heart Failure 332

CRT, Ventricular Restoration, and VAD 333

Heart Transplant 333

Selection Criteria and the Donor List 333

Transplant Surgery 333

13.13 Nutrition Therapy for Heart

Transplant 333

Nutrition Assessment 333

Nutrition Diagnosis 333

Nutrition Intervention, Monitoring, and Evaluation 335

Nutrition Support Route 335

Energy 335

Carbohydrate 335

Lipid 335

Protein 335

Fluid 335

Micronutrients 335

13.14 Atrial Fibrillation 335

Epidemiology 335

Treatment 335

Nutritional Implications and Nutrition Intervention 335

13.15 Conclusion 335

14 Diseases of the Upper Gastrointestinal Tract 342

14.1 Introduction 344

Normal Anatomy and Physiology of the Upper

Gastrointestinal Tract 344

Motility, Secretion, Digestion, and Absorption 344

Clinical Manifestations 362 Anatomy and Physiology of the Oral Cavity 345 Oral Cavity Motility 345 Treatment 362 Oral Cavity Secretions 345 Dysphagia 362 Physical Assessment of the Oral Cavity: An Important Definition 362 Component of Nutrition Assessment 345 Clinical Manifestations 362 Normal Anatomy and Physiology of the Esophagus 345 Diagnosis 362 Normal Anatomy and Physiology of the Stomach 347 Nutrition Therapy for Dysphagia 363 Gastric Motility 348 Nutritional Implications and Assessment 363 Gastric Secretions 348 Nutrition Diagnosis 363 Control of Gastric Secretions 348 Nutrition Intervention 363 Release of Gastric Secretions 349 Monitoring and Evaluation 364 Gastric Digestion 349 Hiatal Hernia 365 Gastric Absorption 349 Definition 365 Introduction to Pathophysiology of the Upper Clinical Manifestations 365 Gastrointestinal Tract 349 Achalasia 365 Pathophysiology of the Oral Cavity 349 Definition 365 Dental Caries 350 Etiology 365 Individuals at Risk for Dental Disease 351 Pathophysiology 365 Prevention of Dental Disease 351 Clinical Manifestations 365 Inflammatory Conditions of the Oral Cavity 351 Treatment 365 Conditions Resulting in Altered Salivary Nutrition Therapy for Achalasia 365 Gland Function 352 Esophageal Surgery 366 Surgical Procedures for the Oral Cavity 353 Definition 366 Nutrition Assessment and Diagnosis 353 Nutrition Therapy after Esophagectomy 366 Nutrition Intervention 354 Pathophysiology of the Stomach 366 Impaired Taste: Dysgeusia/Ageusia 355 Indigestion 366 Nutrition Therapy for Pathophysiology of the Oral Nausea and Vomiting 366 Cavity 355 Nutrition Therapy for Nausea and Vomiting 367 Nutritional Implications 355 Nutritional Implications 367 Nutrition Diagnosis 355 Nutrition Diagnosis 367 Nutrition Intervention 355 Nutrition Intervention 367 Monitoring and Evaluation 356 Gastritis 367 Pathophysiology of the Esophagus 356 Definition 367 Gastroesophageal Reflux Disease 356 Etiology 367 Definition 356 Pathophysiology 367 Epidemiology 356 Peptic Ulcer Disease 367 Pathophysiology 356 Definition 367 Clinical Manifestations 356 Epidemiology 367 Medical Diagnosis 356 Etiology 368 Treatment 356 Clinical Manifestations 368 Nutrition Therapy for GERD 359 Diagnosis 368 Nutrition Diagnosis 359 Treatment 368 Nutrition Assessment 360 Nutrition Therapy for Peptic Ulcer Disease 368 Nutrition Intervention 360 Nutritional Implications and Assessment 368 Monitoring and Evaluation 360 Nutrition Diagnosis 369 Barrett's Esophagus—A Complication of GERD 360 Nutrition Intervention 369 Eosinophilic Esophagitis 360 Monitoring and Evaluation 370 Definition 360 Gastric Surgery 370 Epidemiology 360 Vagotomy 370 Etiology 362

Diagnosis 362

Gastroduodenostomy (Billroth I), Gastrojejunostomy Nutrition Diagnosis 395 (Billroth II), and Roux-en-Y Procedure 370 Nutrition Interventions 395 Nutrition Therapy for Gastric Surgery 370 Constipation 396 Nutritional Implications 370 Definition 396 Nutrition Diagnosis 371 Epidemiology 398 Dumping Syndrome 371 Etiology 399 Nutrition Intervention 371 Clinical Manifestations 399 Monitoring and Evaluation 372 Medical Diagnosis 399 Bariatric Surgery 372 Treatment 399 Gastroparesis 374 Nutrition Therapy for Constipation 399 Definition 374 Nutrition Assessment 399 Etiology 374 Nutrition Diagnosis 399 Diagnosis 374 Nutrition Interventions 399 Clinical Manifestations 374 Malabsorption 399 Treatment 374 Definition 399 Nutrition Therapy for Gastroparesis 374 Etiology 401 Nutritional Implications 374 Pathophysiology 401 Nutrition Diagnosis 374 Fat Malabsorption 401 Nutrition Intervention 374 Carbohydrate Malabsorption 402 Stress Ulcers 376 Protein Malabsorption 402 Zollinger-Ellison Syndrome 376 Treatment 402 Nutrition Therapy for Malabsorption 402 14.2 Conclusion 376 Nutrition Assessment 402 15 Diseases of the Lower Nutrition Diagnosis 402 Gastrointestinal Tract 379 Nutrition Intervention 402 Nutrition Therapy for Fat Malabsorption 402 15.1 Introduction 381 Nutrition Therapy for Lactose Malabsorption 403 15.2 Normal Anatomy and Physiology of the Celiac Disease 404 Lower Gastrointestinal Tract 381 Definition 404 Small Intestine Anatomy 381 Epidemiology 405 15.3 Small Intestine Motility 382 Etiology 405 Small Intestine Secretions 382 Pathophysiology 405 Clinical Manifestations 405 Small Intestine Digestion 382 Small Intestine Absorption 386 Medical Diagnosis 405 Large Intestine Anatomy 386 Prognosis and Treatment 405 Large Intestine Motility 386 Nutrition Therapy for Celiac Disease 406 Nutrition Assessment 406 Large Intestine Secretions 386 Large Intestine Digestion and Absorption 386 Nutrition Diagnosis 406

Nutrition Assessment for Lower Gastrointestinal Tract

Conditions 389

Pathophysiology of the Lower Gastrointestinal Tract 389

Diarrhea 389 Definition 389

Epidemiology 389

Etiology 390

Clinical Manifestations 391 Medical Diagnosis 391

Treatment 393

Nutrition Therapy for Diarrhea 395

Nutrition Assessment 395

Nutrition Therapy for Irritable Bowel Syndrome 415

Nutrition Assessment 415 Nutrition Diagnosis 415 Nutrition Intervention 416

Clinical Manifestations 415

Nutrition Intervention 406

Irritable Bowel Syndrome 406

Definition 406

Etiology 414

Epidemiology 414

Pathophysiology 414

Medical Treatment 415

Inflammatory Bowel Disease 418 16 Diseases of the Liver, Gallbladder, Definition 418 and Exocrine Pancreas 435 Epidemiology 418 16.1 Introduction 436 Etiology 418 16.2 Anatomy and Physiology of the Pathophysiology 418 Hepatobiliary System 436 Clinical Manifestations 418 Treatment 419 Anatomy of the Liver 436 Functions of the Liver 438 Nutrition Therapy for Inflammatory Bowel Disease 420 Nutrition Assessment 421 Bile Synthesis Secretion 438 Enterohepatic Circulation of Bile 440 Nutrition Diagnosis 421 Anatomy and Physiology of the Gallbladder 440 Nutrition Intervention 421 Anatomy and Physiology of the Pancreas 440 Nutrition Therapy during Exacerbation of Disease 421 Diagnostic Procedures 441 Nutrition Therapy for Rehabilitation during Periods of Remission 423 16.3 Pathophysiology Common to the Diverticulosis/Diverticulitis 423 **Hepatobiliary Tract 443** Definition 423 Jaundice 443 Epidemiology 423 Portal Hypertension/Ascites 443 Etiology 423 Encephalopathy 445 Pathophysiology 423 16.4 Pathophysiology of the Liver 447 Clinical Manifestations 424 Hepatitis 447 Treatment 424 Hepatitis A Virus 447 Nutrition Therapy for Diverticulosis/Diverticulitis 424 Serum Hepatitis or Hepatitis B Virus 447 Nutrition Assessment 424 Hepatitis C Virus 447 Nutrition Diagnosis 424 Hepatitis D and E Virus 448 Nutrition Intervention 424 Nutrition Therapy for Viral Hepatitis 448 Common Surgical Interventions for the Lower GI Nutritional Implications 448 Tract 424 Jejunostomy, Ileostomy, and Colostomy 425 Nutrition Assessment 448 Nutrition Therapy for Jejunostomy, Ileostomy, and Nutrition Diagnosis 450 Colostomy 425 Nutrition Intervention 450 Nutrition Intervention 425 Monitoring and Evaluation 451 Short Bowel Syndrome 426 Alcoholic Liver Disease 451 Definition 426 16.5 Nutritional Implications of ALD 452 Epidemiology 427 Nutrition Assessment 452 Etiology 427 Nutrition Diagnosis 453 Pathophysiology 427 Nutrition Intervention 453 Treatment 427 Monitoring and Evaluation 456 Nutrition Therapy for Short Bowel Syndrome 428 Fatty Liver 456 Nutrition Assessment 428 Nutrition Implications for NAFLD 457 Nutrition Diagnosis 428 Nutrition Therapy for NAFLD 457 Nutrition Intervention 428 Cirrhosis 459 Small Intestinal Bacterial Overgrowth (SIBO) 429 Clinical Manifestations 459 Definition 429 Treatment 460 Pathophysiology 429 Nutrition Therapy for Cirrhosis 460 Clinical Manifestations 429 Nutritional Implications 460 Treatment 429 Nutrition Assessment 460

Nutrition Therapy for SIBO 429

Nutrition Therapy for Intestinal Transplantation 429

Intestinal Transplantation 429

15.4 Conclusion 429

Table of Contents

Nutrition Diagnosis 461

Nutrition Intervention 461

Energy 461

Vitamins and Minerals 461

Other Considerations 461

Monitoring and Evaluation 461

Liver Transplant 461

Nutrition Therapy for Liver Transplant 461

Nutritional Implications 461

Nutrition Assessment 461

Nutrition Diagnosis 461

Nutrition Intervention 462

Monitoring and Evaluation 462

Pathophysiology of the Biliary System 462

Cholelithiasis (Gallstones) 462

Biliary Obstruction 463

Cholecystitis 463

Cholangitis 463

Nutrition Therapy for Cholelithiasis 463

Nutritional Implications 463

Nutrition Assessment 464

Nutrition Diagnosis 464

Nutrition Intervention 464

Monitoring and Evaluation 464

16.6 Pathophysiology of the Exocrine Pancreas 464

Acute Pancreatitis 464

Etiology 464

Pathophysiology 465

Medical Diagnosis 465

Signs/Symptoms 465

Medical Treatment 465

Nutrition Implications 465

Assessment 465

Diagnosis 465

Intervention 465

Monitoring and Evaluation 467

Chronic Pancreatitis 467

Etiology 467

Pathophysiology 467

Medical Treatment 468

Nutrition Implications 469

Nutrition Assessment 469

Nutrition Diagnosis 469

Nutrition Intervention 469

Monitoring and Evaluation 469

Pancreatic Surgery 469

Nutrition Implications 470

Nutrition Intervention 470

Monitoring and Evaluation 472

16.7 Conclusion 472

17 Diseases of the Endocrine System 477

17.1 Introduction 479

17.2 Normal Anatomy and Physiology of the Endocrine System 481

Classification of Hormones 481

Endocrine Function 482

Pituitary Gland 482

Thyroid Gland 482

Adrenal Glands 482

Endocrine Pancreas 484

Endocrine rancreas 404

Endocrine Control of Energy Metabolism 484

Insulin 485

Glucagon 487

17.3 Pathophysiology of the Endocrine System 487

17.4 Diabetes 488

Type 1 Diabetes 489

Epidemiology 489

Etiology 489

Pathophysiology and Clinical Manifestations 491

Type 2 Diabetes 491

Epidemiology 491

Etiology 492

Pathophysiology 492

Metabolic Syndrome 492

Clinical Manifestations 492

Prediabetes (Increased Risk for Diabetes) 493

Diagnosis of Diabetes 494

A1C (Glycosylated Hemoglobin) 494

Oral Glucose Tolerance Test 494

Islet Cell Autoantibodies 496

Glutamic Acid Decarboxylase Autoantibodies 496

Islet Cell Autoantibodies 496

Insulin Autoantibodies 496

C-Peptide 496

Medical Treatment of Diabetes 496

Insulin 499

Types of Insulin 499

Determining Insulin Doses 500

Insulin Regimens 500

Syringes and Pens 502

Insulin Pumps 502

Medications for T2DM 503

Bariatric Surgery 504

Pancreas and Islet Cell Transplantation 504

Nutrition Therapy for Diabetes 504

Nutritional Implications 504

Nutrition Assessment 505 17.5 Reactive Hypoglycemia 519 Nutrition Diagnosis 505 Definition 519 Nutrition Intervention 506 Etiology 519 Goals of Nutrition Therapy 506 Pathophysiology 520 Nutrition Prescriptions 506 Fasting Hypoglycemia 520 Meal Patterns and Planning 507 Postprandial (Reactive) Hypoglycemia 520 Carbohydrate Counting 509 Clinical Manifestations 520 Food Lists 510 Medical Treatment 520 Monitoring and Evaluation 511 Nutrition Therapy for Reactive Hypoglycemia 520 Glycated Hemoglobin Assays (A1C) 512 Nutritional Implications 520 Self-Monitoring of Blood Glucose 512 Nutrition Diagnosis 520 Continuous Glucose Monitoring Devices 512 Nutrition Intervention 520 Testing for Ketones 512 17.6 Other Endocrine Disorders 520 Other Testing 513 Hypothyroidism 520 Physical Activity 513 Definition 520 Nutritional Implications 513 Epidemiology 520 Nutrition Assessment 513 Etiology 520 Nutrition Intervention 513 Pathophysiology 521 Acute Complications 513 Clinical Manifestations 521 Side Effects and Complications of Insulin Therapy 513 Medical Treatment 522 Dawn Phenomenon 514 Nutrition Therapy for Hypothyroidism 522 Diabetic Ketoacidosis 514 Hyperthyroidism 522 Pathophysiology 514 Definition 522 Medical Treatment 514 Epidemiology and Etiology 522 Hyperglycemic Hyperosmolar Syndrome 514 Pathophysiology 522 Short-Term Illness 514 Clinical Manifestations 522 Nutrition Assessment 514 Medical Treatment 523 Nutrition Diagnosis 516 Nutrition Therapy for Hyperthyroidism 523 Nutrition Intervention 516 Pituitary Disorders 523 Long-Term Complications of Hyperglycemia 516 Pituitary Tumors 523 Macrovascular Complications: Cardiovascular Disease 516 Hyperpituitarism 523 Nephropathy 516 Acromegaly 523 Retinopathy 517 Cushing's Syndrome 523 Nervous System Diseases 517 Hypopituitarism 524 Nutrition Therapy for Long-Term Complications of Diabetes Insipidus 524 Hyperglycemia 517 Adrenal Cortex Disorders 525 Gestational Diabetes Mellitus 517 Excess Secretion of Glucocorticoids 525 Definition 517 Insufficient Secretion of Adrenal Cortex Steroids 525 Epidemiology 517 17.7 Conclusion 525 Etiology 517 Pathophysiology 517 18 Diseases of the Renal System 529 Clinical Manifestations 518 Diagnosis 518 18.1 Introduction 531 Medical Treatment 518 18.2 The Kidneys 531 Monitoring 518 Anatomy 531 Nutrition Therapy for GDM 519

Nutritional Implications 519

Nutrition Diagnosis 519

Nutrition Intervention 519 Monitoring and Evaluation 519 Physiological Functions 532

Pathophysiology 534

Laboratory Evaluation of Kidney Function 533

18.3 Chronic Kidney Disease 535 Definition and Medical Diagnosis 535

Epidemiology 535 Etiology 535

Treatment 536

Dialysis 536

Hemodialysis 537

Peritoneal Dialysis 539

Renal Transplantation 539

18.4 Nutrition Therapy for Chronic Kidney Disease 540

Nutrition Assessment 540

Nutrition Diagnosis 541

Nutrition Intervention 541

CKD Stages 1-4 (Predialysis) 541

CKD Stage 5 546

Protein 548

Energy 548

Adjusted Edema-Free Body Weight (aBW $_{
m ef}$) for Obese and Underweight Patients 548

Fat 549

Potassium 549

Fluid and Sodium 551

Phosphorus 552

Calcium 552

Vitamin Supplementation 555

Mineral Supplementation 555

Nutrition Therapy for Comorbid Conditions and Complications 555

Cardiovascular Disease 555

Secondary Hyperparathyroidism 556

Anemia 556

Medicare Coverage for Medical Nutrition Therapy 557

Nutrition Therapy for Kidney Transplant 557

Protein and Energy Needs 557

Carbohydrate 557

Fat 558

Sodium 558

Potassium 558

Immunosuppressants 558

Cardiovascular Disease 558

Hypomagnesemia 559

Obesity 560

Chronic kidney disease bone mineral disorder

(CKD-BMD) 560

Rejection 560

Monitoring and Evaluation 560

18.5 Acute Kidney Injury 560

Definition 560

Epidemiology 560

xviii Table of Contents

Etiology 560

Clinical Manifestations 561

Electrolytes 561

Blood Urea Nitrogen and Creatinine 561

Treatment 561

18.6 Nutrition Therapy for Acute Kidney Injury 561

Nutrition Intervention 561

18.7 Nephrolithiasis 562

Definition 562

Epidemiology 562

Pathophysiology 562

Diagnosis and Treatment 562

18.8 Nutrition Therapy for Nephrolithiasis 562

Nutrition Assessment 562

Nutrition Diagnosis 562

Nutrition Intervention 562

18.9 Conclusion 564

19 Diseases of the Hematological System 568

19.1 Overview of the Hematological System 570

Blood Composition 570

19.2 Anatomy and Physiology of the Hematological System 571

The Cells of the Hematological System 571

The Development of the Hematological Cells 571

Hemoglobin 572

19.3 Homeostatic Control of the Hematological System 574

Blood Clotting 574

Factors Affecting Hemostasis 574

Summary 575

19.4 Nutritional Anemias 575

Microcytic Anemias: Iron-Deficiency and Functional Anemia 576

Definition 576

Epidemiology 576

Etiology 577

Blood Loss 577

Inadequate Intake and/or Absorption 577

Mineral Excesses 578

Contaminants 578

Associated Health Conditions 578

Pica 578

Obesity 578

Anemia of Chronic Disease 579

Helicobacter pylori Infection 579

Alcoholic Liver Disease 579

Gastrointestinal Disease 579

Impaired Thyroid Function 579

Anorexia Nervosa 580

Phenylketonuria 580

Physical Activity 580

Restless Leg Syndrome 580

Clinical Manifestations 581

Treatment 581

Nutrition Therapy for Microcytic Anemias 581

Nutritional Implications 581

Nutrition Diagnosis 581

Nutrition Intervention 581

Monitoring and Evaluation 584

Sample Nutrition Diagnostic Terminology for Microcytic

Anemia 584

Sample PES Statements for Microcytic Anemia 586

Megaloblastic Anemias 586

Definition 586

Epidemiology 586

Etiology 586

Pathophysiology 586

Cyanocobalamin 586

Folate 587

Clinical Manifestations 587

Treatment 587

Nutrition Therapy for Megaloblastic Anemias 587

Nutritional Implications 588

Nutrition Diagnosis 588

Nutrition Intervention 588

Sample Nutrition Diagnostic Terminology for

Megaloblastic Anemia 588

Sample PES Statement for Megaloblastic Anemia 588

Monitoring and Evaluation 588

19.5 Hemochromatosis 589

Definition 589

Epidemiology 589

Etiology 589

Pathophysiology 590

Clinical Manifestations 590

Treatment 590

Nutrition Therapy for Hemochromatosis 591

Nutritional Implications 591

Nutrition Diagnosis 591

Sample Nutrition Diagnostic Terminology for Iron

Overload 591

Sample PES Statement for Iron Overload 591

Nutrition Intervention 591

Monitoring and Evaluation 591

Hemoglobinopathies: Non-nutritional Anemias 591

Sickle Cell Anemia 591

Nutrition Therapy 591

Thalassemia 591

Nutrition Therapy 591

Polycythemia 594

Nutrition Therapy 594

Hemolytic Anemia 594

Nutrition Therapy 594

Anemia of Prematurity 594

Nutrition Therapy 594

Aplastic Anemia 594

Nutrition Therapy 594

19.6 Clotting and Bleeding Disorders 594

Hemophilia 594

Nutrition Therapy 594

Hemorrhagic Disease of the Newborn 596

Nutrition Therapy 596

19.7 Conclusion 596

Diseases and Disorders of the Neurological System 603

20.1 Introduction 605

20.2 Normal Anatomy and Physiology of the Nervous System 605

20.3 Communication within the Nervous System 605

20.4 The Central Nervous System (CNS) 606

20.5 Epilepsy and Seizure Disorders 607

Definition 607

Epidemiology 607

Etiology 607

Pathophysiology 607

Clinical Manifestations 607

Medical Diagnosis 608

Treatment 608

Antiepileptic Drugs 608

Other Medical Treatments 609

20.6 Nutrition Therapy for Epilepsy and Seizure Disorders 609

Nutritional Implications 610

Nutrition Assessment 612

Nutrition Diagnosis 612

Nutrition Intervention 612

Monitoring and Evaluation 613

20.7 Stroke and Aneurysm 614

Definition 614

Epidemiology 614

Etiology 614

Pathophysiology 615

Clinical Manifestations 615

Medical Diagnosis 616

Treatment 616

20.8 Nutrition Therapy for Stroke 617

Nutritional Implications 617

Nutrition Diagnosis 617

Nutrition Intervention 617

Monitoring and Evaluation 618

Nutrition and Stroke Prevention 618

Progressive Neurological Disorders 618

Parkinson's Disease 618

Definition 618

Epidemiology 618

Etiology 618

Pathophysiology 618

Clinical Manifestations 618

Medical Diagnosis 618

Treatment 621

20.9 Nutrition Therapy for Parkinson's Disease 621

Nutritional Implications 621

Nutrition Diagnosis 622

Sample PES Statement 622

Nutrition Intervention 622

Monitoring and Evaluation 623

Amyotrophic Lateral Sclerosis 623

Definition 623

Epidemiology 623

Etiology 623

Pathophysiology 623

Clinical Manifestations 623

Medical Diagnosis 623

Treatment 623

Guillain-Barré Syndrome 623

Definition 623

Epidemiology 623

Etiology 623

Pathophysiology 624

Clinical Manifestations 624

Medical Diagnosis 624

Treatment 624

Myasthenia Gravis 624

Definition 624

Epidemiology 624

Etiology 624

Pathophysiology 624

Clinical Manifestations 624

Medical Diagnosis 624

Treatment 624

Multiple Sclerosis 624

Definition 624

Epidemiology 625

Etiology 625

Pathophysiology 625

Clinical Manifestations 625

Treatment 625

20.10 Nutrition Therapy for Multiple Sclerosis 626

Nutritional Implications 626

Nutrition Diagnosis 626

Nutrition Intervention 626

Monitoring and Evaluation 627

Dementia 627

Definition 627

Epidemiology 627

Etiology 627

Pathophysiology 627

Clinical Manifestations 627

Medical Diagnosis 628

Treatment 628

20.11 Nutrition Therapy for Dementia 628

Nutritional Implications 628

Nutrition Diagnosis 629

Nutrition Intervention 629

Monitoring and Evaluation 630

20.12 Neurotrauma and Spinal Cord

Injury 630

Traumatic Brain Injury 630

Definition 630

Epidemiology 631

Etiology 631

Pathophysiology 631

Clinical Manifestations 631

Medical Diagnosis 631

Treatment 631

20.13 Nutrition Therapy for Traumatic Brain Injury 632

Nutritional Implications 632

Nutrition Diagnosis 632

Nutrition Intervention 632

Monitoring and Evaluation 632

Spinal Cord Injury 633

Definition 633

Epidemiology 633

Etiology 633 Pathophysiology 633

Treatment 633

20.14 Nutrition Therapy for Spinal Cord Injury 633

Nutritional Implications 633

Nutrition Diagnosis 633

Nutrition Intervention 633

Monitoring and Evaluation 634

20.15 Conclusion 634

21 Diseases of the Respiratory System 641

21.1 Introduction 643

21.2 Normal Anatomy and Physiology of the Respiratory System 643

Measures of Pulmonary Function 645 Nutrition and Pulmonary Health 646

21.3 Asthma 647

Definition 647

Epidemiology 647

Etiology 647

Pathophysiology 648

Clinical Manifestations 648

Treatment 648

Nutrition Therapy for Asthma 648

21.4 Bronchopulmonary Dysplasia 649

Definition 649

Etiology 649

Treatment 649

21.5 Nutrition Therapy for Bronchopulmonary Dysplasia 651

Nutrition Assessment and Diagnosis 651

Energy and Protein Requirements 651

Nutrition Intervention 652

Monitoring and Evaluation 653

21.6 Chronic Obstructive Pulmonary Disease 654

Definition 654

Epidemiology 654

Etiology 655

Pathophysiology: Chronic Bronchitis 655

Clinical Manifestations: Chronic Bronchitis 655

Pathophysiology: Emphysema 655

Clinical Manifestations: Emphysema 655

Treatment 655

21.7 Nutrition Therapy for Chronic Obstructive Pulmonary Disease 657

Nutrition Assessment and Diagnosis 657

Anthropometric Measurements 658

Medication Use 658

Physical Activity and Function 658

Nutrition Intervention 658

Energy and Nutrient Needs 658

Pulmonary Rehabilitation 659

21.8 Cystic Fibrosis 659

Definition 659

Epidemiology 659

Etiology 660

Pathophysiology 660

Medical Diagnosis 660

21.9 Nutrition Therapy for Cystic Fibrosis 660

Nutritional Implications 661

Nutrition Assessment 661

Anthropometric Measurements 661

Biochemical Data and Medical Tests 661

Nutrition Diagnosis 662

Nutrition Intervention 662

Nutrition-Related Medication Management:

Pancreatic Enzyme Therapy 662

Energy and Macronutrients 662

Vitamin and Mineral Supplements 663

Recommended Infant Feeding 663

21.10 Conclusion 664

21.11 Pneumonia 664

Definition 664

Epidemiology 664

Etiology 665

Aspiration Pneumonia 665

Patients with Tracheostomies 665

Nutritional Implications 666

Respiratory Failure 666

21.12 Nutrition Therapy for Mechanically Ventilated Individuals 667

Nutritional Implications 667

Nutrition Assessment and Intervention 667

Nutrient Requirements 667

21.13 Transplantation 668

Definition and Epidemiology 668

Pathophysiology 668

21.14 Nutrition Therapy for

Transplantation 668

Nutritional Implications 668

Nutrition Assessment 668

Nutrient Requirements 668

Nutrition Intervention 668

21.15 Conclusion 668

22 Metabolic Stress and the Critically III 674

22.1 Introduction 675

22.2 Physiological Response to Starvation 675

22.3 Physiological Response to Stress 676

Definition 676 Epidemiology 677 Etiology 677

Clinical Manifestations 677

Pathophysiology 677

Medical Diagnosis and Treatment 680

22.4 Nutrition Therapy for Metabolic

Stress 680

Nutrition Assessment 680 Nutrition Diagnosis 682 Nutrition Intervention 682

22.5 Sepsis 686

Definition 686 Epidemiology 686

Etiology 686

Clinical Manifestations 686

Pathophysiology 686

Treatment 686

22.6 Nutrition Therapy for Sepsis 686

22.7 Burns 687

Definition 687

Epidemiology 687

Etiology 688

Clinical Manifestations 688

Pathophysiology 688

Treatment 688

22.8 Nutrition Therapy for Burns 689

Nutrition Assessment 689 Nutrition Diagnosis 689 Nutrition Intervention 690

22.9 Surgery 690

Definition 690

Epidemiology 690

Etiology 690

Clinical Manifestations 691

Nutrition Assessment 691

22.10 Peri-/Postoperative Nutrition Therapy: Enhanced Recovery after Surgery Protocols (ERAS) 691

Postoperative Nutrition Therapy 692

22.11 HIV and AIDS 693

Epidemiology 693

Pathophysiology 693

Clinical Manifestations 693

Medical Diagnosis 695

Treatment 695

Nutrition Assessment 696

Nutrition Intervention 696

22.12 Conclusion 696

23 Neoplastic Disease 701

23.1 Introduction 702

23.2 Definition 702

23.3 Epidemiology 702

23.4 Etiology of Cancer 703

23.5 Cancer Genetics 703

23.6 Cancer and Nutrition 705

Pathophysiology 706

Medical Diagnosis 706

Treatment 706

Surgery 708

Cancer Diagnoses Requiring Surgery 708

Cancers of the Head and Neck 709

Esophageal Cancer 709

Gastric Cancer 710

Intestinal Cancers 710

Pancreatic Cancer 710

Chemotherapy 710

Radiation 711

Biological and Targeted Therapy 712

Immunotherapy 712

Hematopoietic Stem Cell Transplantation 714

23.7 Nutrition Therapy for Individuals with Cancer 714

Nutritional Implications 715

Nutrition Assessment 715

Determining Nutrient Requirements 715

Nutrition Diagnosis 716

Nutrition Intervention 716

Interventions for Common Side Effects of Cancer

and Treatment 716

Early Satiety 717

Mucositis 717

Diarrhea 718

Dysgeusia 719

Xerostomia 719

Anorexia 720

Immunosuppression 720

Nutrition Interventions during Chemotherapy and Radiation Treatment 720

Interventions before and after Surgery 721

Nutrition Interventions for Hematopoietic

Cell Transplantation 722

Monitoring and Evaluation 722

Nutrition for Cancer Survivors 722

23.8 Conclusion 722

24 Diseases of the Musculoskeletal System 727

- 24.1 Introduction 728
- 24.2 Normal Anatomy and Physiology of the Skeletal System 729

24.3 Cartilage 729

Bone 730

The Cells of Osseous Tissue 730

Skeletal Growth and Development 731

Cortical and Trabecular Bone 731

Hormonal Control of Bone Metabolism 732

Osteoporosis 734

Epidemiology 734

Etiology 734

Nutritional Risk Factors for Osteoporosis 735

Calcium 735

Vitamin D 735

Other Nutrients and Food Components 736

Physical Activity 737

Cigarette Smoking 737

Alcohol 737

Pathophysiology 737

Medical Diagnosis 738

Treatment 739

Adequate Calcium and Vitamin D 739

Physical Activity and Fall Prevention 740

Pharmaceutical Treatment 740

24.4 Nutrition Therapy for Osteoporosis 740

Nutrition Assessment 740

Nutrition Diagnosis 742

Nutrition Intervention 742

Monitoring and Evaluation 742

24.5 Rickets and Osteomalacia 742

Rickets 743

Epidemiology, Etiology, and Clinical Manifestations 743

Prevention 743

Treatment 743

Osteomalacia 743

Etiology and Clinical Manifestations 743

Treatment 743

24.6 Arthritic Conditions 744

Definition and Epidemiology 744

24.7 Osteoarthritis 745

Epidemiology, Etiology, and Clinical Manifestations 745

Treatment 746

Nutrition Implications 747

Nutrition Assessment 747

Nutrition Interventions 747

Gout 747

Epidemiology and Etiology 747

Pathophysiology and Clinical Manifestations 747

Treatment 747

24.8 Conclusion 748

25 Metabolic Disorders 751

- 25.1 Introduction 752
- 25.2 Epidemiology and Inheritance 753
- 25.3 Pathophysiology of Impaired Metabolism 753
- 25.4 Medical Diagnosis/Newborn Screening 754
- 25.5 Clinical Manifestations of Inborn Errors of Metabolism 755

25.6 Medical Approaches to Treatment 756

Acute Medical Therapy 756

Use of Scavenger Drugs to Remove Toxic By-Products 756

25.7 Medical Nutrition Therapy for Inborn Errors of Metabolism: General Guidelines 757

Acute Medical Nutrition Therapy 757

The Nutrition Care Process for Inborn Errors of Metabolism 757

Chronic Medical Nutrition Therapy 757

Restriction of Precursors 757

Supplementation of the End Products 757

Providing Alternate Substrates for Metabolism 759

Supplementation of Vitamins or Other Cofactor

Nutrients 759

25.8 Amino Acidopathies 759

Epidemiology, Etiology, and Clinical Manifestations 759 Phenylketonuria 760

Medical Nutrition Therapy for Amino Acid Disorders 761

Nutrition Intervention 761

Monitoring and Evaluation 763

Management during Pregnancy 765

Organic Acidemias 765

Epidemiology, Etiology, and Clinical Manifestations of Propionic Acidemia 766

Medical Nutrition Therapy for Propionic Acidemia 766
Nutrition Intervention 766

Monitoring and Evaluation 767

Adjunct Medical and Nutritional Therapies 767

25.9 Urea Cycle Disorders 767

Epidemiology, Etiology, and Clinical Manifestations 767

Acute Medical Treatment 769

Chronic Medical Treatment 769

Medical Nutrition Therapy for Urea Cycle Disorders 769

Acute Nutrition Intervention 769

Chronic Nutrition Intervention 770

Monitoring and Evaluation 770

25.10 Mitochondrial Disorders 771

Etiology and Clinical Manifestations 771

Medical Diagnosis 771

Respiratory Chain Defects 771

Medical Nutrition Therapy for Mitochondrial

Disorders 772

Nutrition Intervention 772

Monitoring and Evaluation 773

25.11 Disorders Related to Vitamin Metabolism and Vitamin-Responsive Metabolic Disorders 773

Etiology 773

Medical Nutrition Therapy for Vitamin-Responsive Metabolic Disorders 774

Nutrition Intervention 774

Monitoring and Evaluation 775

Disorders of Carbohydrate Metabolism 775

Galactosemia 775

Medical Nutrition Therapy for Galactosemia 775

Nutrition Intervention 775

Monitoring and Evaluation 776

Hereditary Fructose Intolerance 776

Medical Nutrition Therapy for Hereditary Fructose Intolerance 777

Nutrition Intervention 777

Monitoring and Evaluation 777

Fructose-1,6-Diphosphatase Deficiency 777

Medical Nutrition Therapy for FDP Deficiency 777

Nutrition Intervention 777

Monitoring and Evaluation 777

Glycogen Storage Diseases 777

Glycogen Storage Disease Type I 778

Medical Nutrition Therapy for Glycogen Storage Diseases 778

Nutrition Intervention 778

Monitoring and Evaluation 779

25.12 Disorders of Fat Metabolism 781

Etiology and Clinical Manifestations 781

Medical Nutrition Therapy for Disorders of Fat Metabolism 782

Acute Nutrition Intervention 782

Chronic Nutrition Intervention 783

Monitoring and Evaluation 783

Adjunct Medical Therapies 784

25.13 Conclusion 784

APPENDICES

Appendix A—Answers to Chapter Review Questions A-1

Appendix B—Answers to Application of the Nutrition

Care Process Questions A-44

Appendix C1—Healthy U.S.- Style Eating Pattern A-59

Appendix C2—Healthy Mediterranean-Style Eating

Pattern A-61

Appendix C3—Healthy Vegetarian Eating

Pattern A-62

Appendix D1—Triceps Skinfold Thickness, Arm

Muscle Area (AMA), and Mid-Upper Arm Fat Area

(AFA): Procedures, Computations, Interpretations, and Percentiles A-63

Appendix D2—Nomogram for Calculations of Arm Muscle Circumference and Area A-72

Appendix E—Routine Laboratory Tests with Nutritional Implications A-74

Appendix F—Normal Values for Physical

Examination A-76

Appendix G—Nutritional Deficiencies Revealed by

Physical Examination A-77

Appendix H—Choose Your Foods: Exchange Lists for

Diabetes A-79

Appendix I—Common Medical Abbreviations A-94

Glossary G-1

Index I-1

Preface

The authors of this text are educators, clinicians, and researchers. Therefore, our purpose in the fourth edition of this text is to continue our original goals to provide the most up-to-date research and application of evidence-based nutritional care for students, clinicians, and researchers as they seek to understand and treat nutrition-related disease. Most of us look to primary reference texts as the cornerstone of our practice. Many names come to mind-Modern Nutrition in Health and Disease, the ASPEN Nutrition Support Core Curriculum, and Harrison's Book of Internal Medicine. We continue to strive for this text to be one of those reference texts not only to provide the information necessary to understand nutrition practice but also provide it in such a way that the learning environment will support students' development of critical thinking, clinical reasoning, and decision-making skills. This edition places additional emphasis on the interprofessional team where we explicitly emphasize that optimal patient care will require all members of the health care team to work together to provide the most efficient and accurate care for the public.

What continues to make this text different from other clinical nutrition therapy texts? The clinical environment evolves as a result of the impacting forces of research, health care funding, evidence-based nutrition practice, and development of the nutrition care process, standardized language, and standardized nutrition diagnoses. To meet the demands of these evolving forces, this text includes not only the most current research and integration of evidence-based practice within the context of the nutrition care process but also an overview of health care systems and the dietitian's role within these systems as a member of the health care team; guidelines for documentation and other professional writings; and coverage of emerging fields such as nutrigenomics. Furthermore, as the framework for the nutrition care process has progressed over the previous seven years, the structure for our text has organized its pedagogy to be consistent with each step of the nutrition care process. This text incorporates standardized language, the Evidence Analysis Library, the Academy of Nutrition and Dietetics Nutrition Care Manual, the Standards of Practice for the Registered Dietitian Nutritionist, and the professional Code of Ethics.

The text begins with a discussion of the dietitian's role as a nutrition expert, and then proceeds through the nutrition care process, introducing the basics of assessment, diagnosis, intervention, and monitoring/evaluation. Next, a comprehensive review of physiological concepts required to integrate nutrition therapy as a component of medical care is presented. These foundational chapters cover physiological response to injury, the immune system, fluid and electrolyte balance, pharmacology, and genetics—focusing specifically

on the application of each of these topics to clinical nutrition practice.

The final section of this text is organized using a systems approach consistent with other medical texts. Each nutrition therapy chapter discusses normal structure and function of a body system, explains how the disease process interrupts normal functioning, and then describes appropriate medical and nutrition interventions. This edition has retained the pedagogical features students and educators found especially helpful—Clinical Applications boxes, nutrition assessment summary tables, sample documentation, PES statements, case studies, overviews of common medical care and drug-nutrient interactions, and interviews with current clinical practitioners. New features for this edition include many additional Life Cycle Perspectives boxes for applications of nutritional care for pediatrics and older adults. This approach allows any health care professional to benefit from this text.

Though every effort has been made to address the most recent research and the most common clinical and medical practices, this text has the same limitation any medical text-book will have: new diagnoses, new drugs, new treatments, and a new understanding of the relationship between nutrition and disease will inevitably continue to be cultivated after publication. Thus, this book strives to educate students about not only facts and theories that comprise current medical knowledge but also the process of skill development that empowers students to grow in expertise within their field. As practitioners of the future utilize the nutrition care process, it will be refined even as their knowledge of disease and its treatment evolves.

As clinical practitioners and current dietetic educators, we have experienced a need for not only this different approach to a clinical nutrition text but also a reference for clinical practitioners. We believe that this fourth edition continues to serve this purpose.

NEW TO THIS EDITION

The fourth edition of *Nutrition Therapy and Pathophysiology* has built upon the strengths of prior editions to include a comprehensive focus on pathophysiology and medical treatment with a thorough review of the most current research. Throughout this fourth edition, the need for the interprofessional health care team is emphasized. Specific diets and food recommendations are covered within each chapter, and new research and life-cycle perspectives are integrated throughout. This book's chapter organization will allow the student and practitioner to follow the steps of the nutrition care process. Nutrition therapy within each systems chapter

emphasizes real-life application of the standards in patient care and has been updated with the latest evidence-based practice. Figures and tables have been modified to provide visual explanations of concepts within the text. New photos of wholesome foods and real clinical settings have been added to both enhance chapters pedagogically and add visual appeal.

Specific changes for the fourth edition include the following:

PART 1

The Role of Nutrition Therapy in Health Care

• Chapter 1 Role of the Dietitian in the Health Care System provides updated information on the nutrition care process, evidence-based practice, Code of Ethics and 2017 Standards of Professional Practice, updates for dietetic education, as well as new information on the Academy of Nutrition and Dietetics Scope of Practice. There is a specific emphasis on the interprofessional core competencies and need for interprofessional care. This chapter continues to have a significant discussion on evidence-based practice and its role as the foundation of dietetic's practice.

PART 2

The Nutrition Care Process

- Chapter 2 The Nutrition Care Process has been updated to include the most current terminology for all steps of the NCP. The 2017 updated model more clearly depicts the interrelationships of the steps of the NCP.
- Chapter 3 Nutrition Assessment: Foundation of the Nutrition Care Process integrates the adult and pediatric malnutrition guidelines within the tools for nutrition assessment as well as the use of the nutrition-focused physical examination. This chapter includes newer screening tools including NRS 2002 and NUTRIC score as well as the use of screening for food insecurity within the overall nutrition assessment process. There is a thorough coverage of anthropometric measurements including the use of pediatric growth charts, pediatric midarm muscle circumference, and z-scores. Newer research regarding sarcopenia and use of portable ultrasound and DXA is additionally reviewed. There is a thorough review of protein assessment with a clear discussion of the impact of inflammation on acute-phase protein synthesis and its' impact on assessment interpretation. Up-to-date reference standards are used throughout this chapter and the text with an emphasis on the use of dietary patterns and the 2015-2020 U.S. Dietary Guidelines.
- Chapter 4 Nutrition Intervention and Nutrition Monitoring and Evaluation builds on the updated intervention terminology from Chapter 2 to explain the process of developing interventions, beginning with oral diets as examples of interventions within the acute care setting.

- This chapter includes a new section discussing the monitoring and evaluation step of the nutrition care process.
- Chapter 5 Enteral and Parenteral Nutrition Support
 has been extensively revised to incorporate the most
 recent ASPEN and evidence-based guidelines for prescribing nutrition support. All calculation examples have
 been revised for simplification of student use.
- Chapter 6 Nutrition Informatics and Documentation of the Nutrition Care Process has a new emphasis on the importance of informatics and its application to the dietetics profession.

PART 3

Introduction to Pathophysiology

- Chapter 7 Fluid and Electrolyte Balance and Chapter 8 Acid-Base Balance have been updated with the latest research to provide a thorough review for the student and comprehensive reference for the practitioner.
- Chapter 9 Cellular and Physiological Response to
 Injury: The Role of the Immune System features additional information on both the acute and chronic inflammatory response and its application to the disease process.

 This edition has increased references to food allergies, diagnostics, and treatment.
- Chapter 10 Nutritional Genomics presents new research
 on the genetics of nutrition-related diseases and a snapshot of the nutritional genetics marketplace. Nutritional
 genomics in disease is emphasized within the topics of
 cancer, obesity, diabetes, cardiovascular disease incorporating the latest nutrition related research in this
 fast-growing field. The chapter additionally covers the
 role of nutritional genomics and the practice of nutrition
 and dietetics.
- Chapter 11 Pharmacology provides the framework for the dietetic student to learn to evaluate the role of pharmacology within the nutrition care process. This explicit framework in the chapter provides the foundation to meet the latest update for dietetic education performance indicators within this competency area.

PART 4

Nutrition Therapy

Each chapter in Part 4 provides updated coverage of common diagnostic procedures and medications—with improved information on nutrition assessment and nutrition therapies.

• Chapter 12 Diseases and Disorders of Energy Imbalance explains the application of the most recent evidence-based guidelines for assessment, treatment, and prevention of overweight and obesity for both pediatric and adult populations. Nutrition therapies for weight loss and for postbariatric surgeries are covered within this updated chapter. Behavioral assessment, physical activity readiness, and nutrition counseling strategies for behavior change are also addressed within the chapter. Malnutrition is additionally emphasized in this chapter

- with discussion of both adult and pediatric malnutrition guidelines.
- Chapter 13 Diseases of the Cardiovascular System has been reorganized and includes updated information on epidemiology, pathophysiology, and risk factors, along with the most recent treatment guidelines and medications. The chapter includes a new section on heart transplantation and three new boxes discussing aging and heart disease, congenital heart defects, and food safety for immune-compromised patients.
- Chapter 14 Diseases of the Upper Gastrointestinal Tract has been updated with the latest research with discussion for eosinophilic esophagitis (EoE), a comparison between the National Dysphagia Diet and the International Dysphagia Diet Standardization Initiative. The updated chapter also includes steps for physical assessment of the oral cavity and its' role within the nutrition-focused physical exam. Additionally this new chapter incorporates discussion of the microbiome, ERAS protocols, and the most recent nutrition therapies for gastroparesis and EoE.
- Chapter 15 Diseases of the Lower Gastrointestinal Tract has been revised to incorporate more in-depth coverage of the microbiome, use of probiotics, and the role of nutrition therapies for diarrhea, constipation, malabsorption, inflammatory bowel disease, short bowel syndrome, irritable bowel syndrome (IBS), small intestinal bacterial overgrowth (SIBO), and celiac disease. A new section covering intestinal rehabilitation and transplant has been added. The use of nutrition support is integrated throughout the nutrition therapy sections and supported with the most recent evidence-based guidelines including ERAS protocols.
- Chapter 16 Diseases of the Liver, Gallbladder, and Exocrine Pancreas has been extensively revised and reorganized with more in-depth coverage of nonalcoholic fatty liver disease, acute and chronic pancreatitis, and the appropriate nutrition assessment and interventions. Protocols for use of micronutrient supplementation and pancreatic enzymes are additionally covered within this chapter. Pancreatic surgical procedures, ERAS protocols, and postoperative nutrition therapy are included. A new practitioner interview discusses the role of the dietitian on the transplant team.
- Chapter 17 Diseases of the Endocrine System has been revised to reflect the American Diabetes Association's 2018 standards of medical care in diabetes with updates for diagnosis, medication protocols, medical nutrition therapy, and lifestyle interventions. Practical examples incorporating carbohydrate counting, insulin dosing, and

- correction factors are provided. New to this addition is the discussion of bariatric surgery and pancreatic and islet cell transplantation as treatments for diabetes.
- Chapter 18 Diseases of the Renal System continues to update medical care and nutrition therapies for both acute kidney injury and chronic kidney disease with the latest research and evidence-based guidelines.
- Chapter 19 Diseases of the Hematological System has been thoroughly updated and can continue to be used as an important reference to support all of the nutrition therapies within this text.
- Chapter 20 Diseases and Disorders of the Neurological System incorporates the most recent research through enhanced discussions of the ketogenic diet and interventions for prominent nutrition problems such as dysphagia and drug—nutrient interactions.
- Chapter 21 Diseases of the Respiratory System update brings a new author who is a professor of respiratory therapy. Her knowledge of pulmonary anatomy and mechanical ventilation brings a significant update to this chapter. There are additionally important and significant updates to the sections for bronchopulmonary dysplasia, cystic fibrosis, and nutrition support in respiratory failure. A new practitioner interview from a dietitian with 30 years of experience in cystic fibrosis adds a historical value to the changes in the care for individuals with CF.
- Chapter 22 Metabolic Stress and the Critically Ill incorporates the ASPEN critical care guidelines, ERAS protocols, and a thorough integration of new research and its application to surgery, trauma, sepsis, traumatic brain injury, burns. HIV and AIDS. Updated figures and protocols for prescribing nutrition support are provided.
- Chapter 23 Neoplastic Disease has been significantly reorganized. The discussions of cancer-related genetics, nutrigenomics, cancer risk, and cancer prevention have been expanded. The information on epidemiology, pathophysiology, medical treatments, medications, and nutrition care guidelines has been updated.
- Chapter 24 Diseases of the Musculoskeletal System has been updated with a focus on osteoporosis, osteoarthritis, and gout, and features new boxes covering pediatric muscular dystrophy and the use of alternative treatments for arthritis among older adults.
- Chapter 25 Metabolic Disorders' new author brings an excellent organization and writing style to a difficult topic. The chapter has been thoroughly updated with the latest treatment guidelines, and case discussion examples for the most common inborn errors of metabolism are provided.

Acknowledgments

We are grateful to our contributing authors for their expertise and dedication in their contributions to this text:

Kristen Roberts, PhD, RD, LD, CNSC

The Ohio State University

Holly Estes Doetsch, MS, RDN, CNSC

The Ohio State University

Colette LaSalle, PhD, RDN

San Jose State University

Sarah Rusnak, MS, RDN, LD

The Ohio State University

Georgianna Sergakis, PhD, RRT, RCP, FAARC

The Ohio State University

Melissa Hansen-Petrik, PhD, RDN, LD

The University of Tennessee–Knoxville

Roschelle A. Heuberger, PhD, RDN, LD

Central Michigan University

Jennifer Smith, MS, RD

Nationwide Children's Hospital

Columbus Ohio

Colleen Spees, PhD, RDN, LD

The Ohio State University

We believe the practitioner interviews will assist students in understanding the role of the dietitian within the many facets of the dietetic profession and serve as significant role models. We would like to thank the following individuals for their gracious consent for interviews within this text:

Ashley Burgess, MS, RDN

DaVita Kidney Care

Dena Champion, MS, RD, LD, CNSC

Arthur G. James Cancer Hospital and Richard J. Solove

Research Institute, Wexner Medical Center at the Ohio State University

Susan Gemma, MS, RD, LD

Nationwide Children's Hospital, Columbus, Ohio

Marianne Hutton, RD, CDE

Novo Nordisk

Jeanette M. Hasse, PhD, RD, LD, FADA, CNSC Baylor University Medical Center, Dallas, Texas

Neha Parekh, MS, RDN, LD, CNSC

Cleveland Clinic, Cleveland, Ohio

Lynne Schonder, MS, RD, CNSC

Valley Care Medical Center, Pleasonton, CA

La Paula Sakai, MS, RD, CNSD (retired)

Grace Shea, RD, CSP, LDN

Cincinnati Children's Hospital Medical Center, Cincinnati, Ohio

Jill Weisenberger, MS, RD, CDE

Private practice nutritionist, author, and consultant

Jennifer A. Wooley, MS, RD, CNSC

GE Healthcare: Anesthesia and Respiratory Care

Mara Weber, MS, RD

Ross Heart Hospital—Ohio State University Wexner Medical Center,

Columbus, Ohio

Beth Zupec-Kania, RD, CD

Children's Hospital of Wisconsin

We would like to thank the many reviewers whose insights and suggestions proved invaluable during the writing process:

Laura Acosta, MS, RDN, CSSD, LDN

University of Florida

Jennifer D Bean, MS, RDN, LD

University of Missouri Columbia

Mallory Boylan, PhD, RDN

Texas Tech University

Wendy Buchan, PhD, RDN

CSU Sacramento

Chimene Castor, EdD, RDN, LDN, CHES

Howard University

Lora N. Day, MA, RD, LD

UT Southwestern Medical Center

Kathleen M. Hill Gallant, PhD, RD

Purdue University

Karen Gibson, DCN, RDN

Viterbo University

Emily Wilcox Gier, MBA, RD

Cornell University

Erin Gonzalez, RD, LD

Minnesota State University, Mankato

Susan N. Hawk, PhD, RD

Central Washington University

Norman G. Hord, PhD, MPH, RD

Oregon State University

Deanne K. Kelleher, MS, RD

Michigan State University

Yeonsoo Kim, PhD, RD

Central Michigan University

Julie Larsen, PhD, RDN, ACSM CEP Washington State University Spokane

Michelle Lee, PhD, RD

East Tennessee State University

Mary-Jon Ludy, PhD, RDN, FAND

Bowling Green State University

Mary Marian, DCN, RDN, CSO, FAND

University of Arizona

Dorothy Chen-Maynard, PhD, RD CSU San Bernardino

Kimberli Pike, MS, RD, CSSD Ball State University

Lisa Ritchie, EdD, RDN, LD Harding University

Karen J Schmitz, PhD, RD Madonna University

Padmini Shankar, PhD, RD Georgia Southern University

Kelly Secosky, MFN, RDN, LDN Meredith College

LuAnn Soliah, PhD, RD Oklahoma State University

Serah Theuri, PhD, RD University of Southern Indiana

Jennifer Tomesko, DCN, RD, CNSC Montclair State University Jane Burrell Uzcategui, MS RD Syracuse University

Long Wang, PhD, MD, RD California State University, Long Beach

Allisha Weeden, PhD, RD, LD Idaho State University

Stanley R. Wilfong, MS, RD, LD, FAND Baylor University

Shahla Wunderlich, PhD, RD Montclair State University

Jean A. Zancanella, MS, RD, CD University of Utah

The authors would like to acknowledge Peter Madril, MS, RDN, LD and McKel Hill, MS, RD, LD for their beautiful photography that has been used within this edition.

The authors would like to acknowledge the assistance of Ashley Kennedy, graduate student at Ohio State University, for her assistance in research and preparation of Appendices A and B.

Part 1



The Role of Nutrition Therapy in Health Care

IN THIS PART

Chapter 1

ROLE OF THE REGISTERED DIETITIAN NUTRITIONIST IN THE HEALTH CARE SYSTEM

CHAPTER 1



Source: Courtesy of Marcia Nelms.

Role of the Registered Dietitian Nutritionist in the Health Care System

Kathryn Sucher, ScD, RDN

San Jose State University

LEARNING OBJECTIVES

LO 1.1 Describe the three categories of the Scope of Practice developed by the Academy of Nutrition and Dietetics.

LO 1.2 Differentiate between the four clinical nutrition team members.

LO 1.3 Identify other health professionals that are part of the Interprofessional team.

LO 1.4 Explain why nutrition services are expected to expand under the Affordable Care Act (ACA).

LO 1.5 Describe the five components of critical thinking and their applications in providing nutrition care.

LO 1.6 Define evidence-based practice and its relevance.

Affordable Care Act (ACA)—federal legislation meant to ensure that all Americans have access to affordable health care while containing U.S. health care costs

critical thinking—the act of thinking using the mind to organize and integrate information, identify relationships, make inferences, form conclusions, and make decisions

evidence-based dietetics practice—dietetics practice in which systematically reviewed scientific evidence is used to make food and nutrition practice decisions

health insurance—financial protection against health care costs associated with treatment of disease or accidental injury nurse—a health care professional who has earned at least an associate's degree

has earned at least an associate's degree in nursing, has been licensed by the state, and assists patients in activities related to maintaining or recovering health. Examples of advanced practice nursing include nurse practitioner, clinical nurse specialist, nurse midwife, and nurse anesthetist

occupational therapist—A health professional who has obtained a master's or doctoral degree from an accredited OT educational program and passed a national registration exam. OTs evaluate and provide intervention in collaboration with the client, family, caregiver; develop, improve, sustain, or restore skills in activities of daily living (ADL), work or productive activities, and play or

leisure; identify and facilitate engagement in meaningful and healthy occupations; develop, remediate, or restore sensorimotor, cognitive, or psychosocial components of performance; educate the client, family, caregiver, or others in carrying out appropriate nonskilled interventions; and consult with groups, programs, organizations, or communities to provide population-based services

outcomes research—evaluation of care that focuses on the status of participants after receiving care

pharmacist—a licensed health professional with a doctorate of pharmacy who compounds and dispenses medications, provides direct patient care by assessing tolerance to medications, and provides education on health and wellness

physical therapists—health care professionals who can help patients reduce pain and improve or restore mobility; teach patients how to prevent or manage their condition so that they will achieve long-term health benefits; work with individuals to prevent the loss of mobility before it occurs by developing fitness- and wellness-oriented programs for healthier and more active lifestyles. Physical therapists can further specialize in these areas: cardiovascular and pulmonary, clinical electrophysiology, geriatric, neurology, orthopedic, pediatric, and sports

physician—health care professional who practices medicine, which is concerned with

promoting, maintaining, or restoring health through the study, diagnosis, and treatment of disease, injury, and other physical and mental impairments

physician assistant—health care professionals who diagnose illness, develop and manage treatment plans, prescribe medications, and often serve as a patient's principal health care provider

respiratory therapist—health care professionals who have earned a minimum of an associate's degree in respiratory therapy from an accredited educational program. These individuals provide testing, treatment, and care to patients who have difficulty breathing caused by cardiopulmonary disorders such as heart failure or pulmonary hypertension; chronic respiratory issues like asthma, COPD, or cystic fibrosis; and medical emergencies

social worker—a professional with at least a master's degree in social work who provides persons, families, or vulnerable populations with psychosocial support, advises family caregivers, counsels patients, and helps plan for patients' needs after discharge

speech-language pathologist—a health professional who has earned a master's degree and passed a national examination, who assesses, diagnoses, treats, and helps to prevent speech, language, cognitive, communication, voice, swallowing, fluency, and other related disorders

1.1 INTRODUCTION

The connection between diet and health has long been recognized. The profession of dietetics was first defined in 1899 by the American Home Economics Association as "individuals with knowledge of food who provide diet therapy for the medical profession." After 1917, dietitians were affiliated with the Academy of Nutrition and Dietetics (AND), ¹ formerly known as the American Dietetic Association (ADA). Dietitians who were employed in hospitals became known as *clinical dietitians*. Over time, the clinical dietitian's role became the provision of specialized care and modification of diets to treat various medical conditions.

In the early 1970s, after high levels of malnutrition in hospitalized patients were reported² and new and improved procedures for delivering enteral and parenteral nutrition were developed, clinical dietitians began to take a leadership role in screening patients and monitoring their needs for adequate nutrition support. In addition, as research pointed to the role of diet in the development of chronic disease, clinical dietitians began to provide primary and secondary disease prevention for such diseases as atherosclerosis, cancer, and type 2 diabetes mellitus.³ The information provided in this chapter is meant to help you understand where you might find potential sources of employment, your contribution to the nutrition care of a patient as part of the heath care team, reimbursement issues that you might encounter, and your

professional responsibilities, and to help you develop skills that are necessary for the nutrition care process (NCP).

1.2 THE REGISTERED DIETITIAN NUTRITIONIST¹ IN CLINICAL PRACTICE

The Role of the Registered Dietitian Nutritionist

The practice of clinical nutrition is called *nutrition therapy*. Registered Dietitian Nutritionists are the educated and trained professionals who can best deliver nutrition therapy by using the NCP. The NCP consists of four major components: (1) nutrition assessment, (2) nutrition diagnosis, (3) nutrition intervention, and (4) nutrition monitoring and evaluation.^{4,5}

Scope of Practice

The Scope of Practice (Figure 1.1) was developed by the AND and "focuses on food, nutrition and dietetics as well as related services." The Scope of Practice is divided into three categories, and all three are supported by the education and credentials you are now in the process of obtaining. The first area is Foundational that defines the roles, functions, responsibilities, and activities that dietetics practitioners are educated and authorized/proficient to perform within the boundaries of federal, state, and facility regulations. Practice Standards are used to evaluate a dietitian's job performance. The next area, Management and Advancement, provides tools, guides,

Figure 1.1 AND revised 2017 Scope of Practice for the Registered Dietitian Nutritionist

SCOPE OF PRACTICE: Encompasses the range of roles, activities, and regulations within which nutrition and dietetics practitioners perform.

Resources

- Academy Definition of Terms List
- Academy of Nutrition and Dietetics Health Informatics Infrastructure
- Dietetics Practice Based Research Network
- Evidence Analysis Library
- Evidence-Based Nutrition Practice Guidelines/Toolkits
- Journal of the Academy of Nutrition and Dietetics
- National Guideline Clearinghouse
- Nutrition Care Manuals
- Nutrition Care Process and Terminology Reference
- Position Papers and Practice Papers
- Practice Tips and Case Studies
- Quality Resource Collection

Foundational

- · Accreditation Standards
- Codes of Ethics (eg, Academy/CDR, national organizations, and employer code of ethics)
- Federal and State Regulations
- National Organization Practice Standards and Guidelines
- Organizational Policies and Procedures
- Scope of Practice for the RDN and for the NDTR
- Standards of Practice in Nutrition Care and Standards of Professional Performance for RDNs and for NDTRs
- Standards of Practice and Standards of Professional Performance for RDNs in Focus Areas of Nutrition and Dietetics Practice

Management and Advancement

- Advanced Degrees and Certifications (eg, CDR Advanced-Practice Certification in Clinical Nutrition)
- Board Certified Specialist Credentials
- CDR Professional Development Portfolio
- Certificate Programs (eg, Certificates of Training)
- Medical Nutrition Therapy Tools
- Nutrition and Dietetics Career Development Guide
- Nutrition Focused Physical Exam Workshop
- Nutrition Services Payment Webinars
- Scope of Practice Decision Tool
- Standards of Excellence Metric Tool
- Quality Improvement Tools and Electronic Clinical Quality Measures

Credentials

Achieve and maintain the Commission on Dietetic Registration's (CDR: www.cdrnet.org) Registered Dietitian Nutritionist (RDN) credential or the Nutrition and Dietetics Technician, Registered (NDTR) credential.

Education

Complete academic requirements and supervised practice experience specified by the Accreditation Council for Education in Nutrition and Dietetics (ACEND: www.eatrightpro.org/acend).

Source: Journal of the Academy of Nutrition and Dietetics, 2018: 18(141-65). 201810.1016/j.jand

AND Scope of Practice for the Profession of Nutrition and Dietetics: A Roadmap and Resource for Your Current Education and Training and Future Career

When you look at the Scope of Practice diagram (Figure 1.1), the first thing you notice is probably the education block since you are likely taking a course to complete the academic requirements for becoming a credentialed registered dietitian nutritionist (RDN) or dietetic technician, registered (NDTR). You are probably less familiar with the three sections of the circle—Foundational, Management, and Resources, but they provide the roadmap and resources for your education, training, and future career.

1. **Foundational** includes the *Scope* of Practice for the RDN and NDTR, Standards, and Standards of Professional Practice, along with other documents. The Practice standards is used by licensing or certifying boards to define the procedures, actions, and processes that are permitted for practice. The AND Scope of Practice is the guide for dietetics education requirements at your college or university and demonstrated competency for supervised practice sites (e.g., dietetic internships). Your dietetics education and supervised practice are accredited by the Accreditation Council for **Education in Nutrition and Dietetics** (ACEND), whose mission is to ensure educational quality that "prepares

graduates with the foundation knowledge, skills and/or competencies for current dietetics practice and lifelong learning."

The Standards of Professional Practice are developed by the AND to ensure that RDNs or NDTRs are competent to provide safe, ethical, and high-quality nutrition care; plus, they provide criteria for evaluating care. The standards may be used to develop job descriptions or evaluate your performance. Practice Standards also require continued education for RDNs and NDTRs for maintenance of their credentials and nutrition care competencies.

2. After you become an RDN or NDTR, Management and Advancement will provide tools to assist you in determining whether (1) a new work activity is within your scope of practice, and (2) this activity will require you to obtain additional training or education. These tools are meant to help you expand your practice as food and nutrition opportunities, roles, and services evolve. In addition, any education and training you complete, which you will document in the online Commission on Dietetic Registration (CDR) Professional Development

Portfolio, will help you maintain your credential.

3. **Resources** provide materials to support quality nutrition care. You may already be familiar with some of the resources, such as the AND Evidence Analysis Library (www .adaevidencelibrary.com), from your dietetics coursework. The AND's "Definition of Terms List" can be found at www.eatright.org/ WorkArea/linkit.aspx?LinkIdentifier=id<emID=6442451086&libID=6442451082

In your medical nutrition therapy course, you will learn the nutrition care process and use of the *eNutrition Care Process and Terminology* (eNCPT) (Chicago, IL: Academy of Nutrition and Dietetics; 2018) so you can appropriately document medical nutrition therapy in the medical record. You may also use the AND *Nutrition Care Manual* to increase your understanding of medical conditions that require nutrition support or dietary modification.

Source: Academy of Nutrition and Dietetics Quality Management Committee and Scope of Practice Subcommittee of the Quality Management Committee. Academy of Nutrition and Dietetics: Scope of Practice in Nutrition and Dietetics. J Acad Nutr Diet. 2018; 118(1).

and information to help an RDN determine whether she or he has the necessary knowledge and skills to take on a new job responsibility within her or his scope of practice. Career advancement may require obtaining additional credentials, certifications, and/or advanced degrees. The last area, Practice Resources, includes materials available to help the practitioner provide current, safe, ethical, and high-quality food/nutrition services. The Scope of Practice is meant to be flexible so that, as the profession changes or as an individual specializes or advances in her or his practice, evaluation resources and decision aids will also be modified. See Box 1.1 for more details.

The Clinical Nutrition Team

Health care is defined as the prevention, treatment, and/or management of illness. Registered Dietitian Nutritionists are employed in a number of acute and chronic health care facilities, as listed in Table 1.1. Depending on the institution, nutrition therapy services may be organized along different lines.

The manager of the services may have the title of chief clinical manager or clinical nutrition manager. This person often reports to the director of nutrition services, who commonly supervises the clinical nutrition manager and food service manager/directors. In turn, inpatient and outpatient clinical dietitians usually report to the clinical manager. Other important personnel in nutrition therapy services are registered nutrition dietetic technicians (NDTRs), who assist dietitians in the nutritional screening of patients and provision of nutrition education in addition to other duties, and dietary assistants/diet clerks, who are often responsible for the documentation and processing of diet orders and assuring accuracy of the meals that are provided for patients. Table 1.2 provides common job specifications for clinical nutrition team members.

RDNs' services may be provided to general patient care units, such as those on a general medical or surgical floor, or may be based on a medical specialization, such as treatment of patients in intensive care units (e.g., burn/trauma unit or pediatric/neonatal intensive care units). Boxes 1.2 and 1.3

Table 1.1 Types of Acute and Chronic Health Care Facilities in the United States

Acute Care Facilities		
Hospitals		
Public not for profit	Often owned and managed by the county or state government	
Private not for profit	Owned or managed by the community, a religious organization, district health councils, or their own hospital board	
Private for profit	Investor-owned (for-profit) health care organizations	
Veterans and military	Government-run health care facilities for veterans of the U.S. military service and active-duty enlisted men and women	
Clinics		
Outpatient	For preventative, primary health care (e.g., treatment for ear infection) and secondary health care (e.g., treatment of type 2 diabetes)	
Urgent care	Provide primary care	
Post Acute-Care Facilities		
Skilled nursing facilities	Provide 24/7 nursing care for complex medical needs	
Long-term acute care hospital	Provide care for those with complex medical needs who have a longer than average hospital admission	
Residential/assisted living	Provide for activities of daily living (e.g., bathing)	
Continuing care retirement community	Provides continuum of care from independent living, assisted living, and skilled nursing on one geographical site	
Rehabilitation/restorative	Provide integrated, multidisciplinary assistance for recovery from acute or chronic illness and/or surgical procedures (e.g., stroke)	
Adult day care	Facilities offer supervision, social and recreational activities, meals/snacks. Provides daily respite for family members	
Hospice	Focus on relieving symptoms and supporting those with a life expectancy of 6 months or less	

Source: © Cengage Learning; Adapted from: Academy of Nutrition and Dietetics. Position of the Academy of Nutrition and Dietetics: individualized nutrition approaches for older adults: long-term care, post-acute care, and other settings. J Acad Nutr Diet. 2018; 118:724–35

Table 1.2 Responsibilities and Tasks of Clinical Nutrition Team Members

Nutrition Team Member	Responsibilities	Major Tasks
Clinical nutrition manager	Directs the activities of RDN, NDTR, and dietetic assistants	Hiring, evaluating, and training employees; reviewing productivity reports, writing job descriptions, scheduling employees, developing policies and procedures, designing performance standards, and developing and implementing goals and objectives of the department*
Registered dietitian (RDN)	Provides nutritional care for patients	Nutritional screening/assessment of patients to determine the presence or risks of developing a nutrition-related problem, development of nutritional diagnosis, nutrition intervention, and monitoring and evaluation of the nutrition care plan
Dietetic technician (NDTR)	Assists the clinical dietitian	Gathering data for nutritional screening; assigning a level of risk for mal- nutrition according to predetermined criteria; administering nourishment and dietary supplements for patients and monitoring tolerance; and pro- viding information to help patients select menus and giving simple diet instructions
Dietetic assistant/diet clerk	Assists the clinical dietitian and/or dietetic technician in some routine aspects of nutritional care	Processing diet orders, checking menus against standards, setting up standard nourishment, tallying special food requests; distributing and collecting patient menus and trays; may be involved in evaluating patient food satisfaction and helping to gather food records used to evaluate nutrient intake

*Howells A, Sauer K, Shanklin C. Evaluating clinical nutrition managers' involvement in key management functions. *J Acad Nutr Diet*. 2017; 117(9): 1339–48. http://dx.doi.org/10.1016/j.jand.2016.08.010, accessed August 1, 2017.

The Role of the RDN in Post-Acute Care

Colette LaSalle, PhD, RDN San Jose State University

The aging population has resulted in an increased need for registered dietitian nutritionists in post-acute care. There are a variety of settings that include skilled nursing facilities, inpatient rehabilitation facilities, long-term care hospitals, intermediate care facilities for individuals with intellectual disabilities, assisted living facilities, senior housing, adult day care, hospice and care provided through home health care. The working environment for post-acute care has a few advantages over other settings because typically there is only one RDN on site and she or he has greater autonomy and can set flexible schedules. Though the residents tend to have multiple chronic and acute medical problems, which increases the complexity of care required, the RDN has time to get to know them and their families and can follow up regularly to monitor the outcomes of each nutrition intervention.

The RDN is an integral part of the interdisciplinary health care team and works closely with other health professionals to optimize the nutritional status of the residents. The RDN has several important roles in post-acute care the first of which is related directly to patient care. Many residents have physical and cognitive limitations secondary to chronic disease that can impact intake; thus, the prevalence of malnutrition (both under- and overnutrition) in this population is high. The RDN is responsible for conducting a thorough nutrition assessment of the resident, evaluating the potential for functional problems during eating, such as impaired chewing ability, dental status, or swallow function, and disabilities such as the presence of contractures or postural impairments. RDNs also assess dietary intake by investigating dislikes and allergies, typical meal patterns at home, beverage preferences, diet knowledge, weight history, and previous diet restrictions. RDNs work to correct or attenuate nutrition-related problems by recommending diet changes and educating staff, families, and residents regarding the risks and benefits associated with therapeutic diet orders including restrictive diets, altered diet textures, and thickened fluid viscosities. RDNs also play a role in discussing end-of-life care, honoring advance directives, coordinating hospice care, and initiating and monitoring adequacy of enteral feeding orders. While it is of primary importance to honor the wishes of the residents, complicating factors arise related to issues of

mental competency, conservatorship, and family dynamics, with family members sometimes desiring different levels of care for the resident.

The length of stay and required level of care vary widely; some residents are admitted for short-term injury rehabilitation or caregiver respite, whereas others are admitted long term with no expected discharge date. This means that the RDN is usually able to follow up with residents and evaluate the outcome of nutrition-related interventions by monitoring oral food and beverage intake, acceptance of snacks and supplements, wound status, laboratory values, and weekly or monthly weights. Also, because this population is often at risk for weight loss and decline, RDNs look not only for significant changes in weight but also for gradual, "insidious" weight loss.

In addition to providing direct clinical care, the RDN may also be responsible for overseeing all aspects of food service and food safety. The RDN conducts in-services for nurses, diet clerks, and all food service staff regarding safe food-handling practices (including HACCP) and preparing texture-modified and other therapeutic diets. Additionally, the RDN performs extensive food service inspections and monitors the tray line, the dish room, emergency menu, emergency food and water supplies, and cleaning, sanitizer, and temperature logs in order to ensure compliance with extensive federal, state, and city regulations.

References

- Academy Quality Management Committee. Academy of Nutrition and Dietetics: Revised 2017 Standards of Practice for Registered Dietitian Nutritionists. J Acad Nutr Diet. 2018; 118:141–65.
- Academy of Nutrition and Dietetics. Position of the Academy of Nutrition and Dietetics: individualized nutrition approaches for older adults: long-term care, post-acute care, and other settings. J Acad Nutr Diet. 2018; 118:724–35.
- O'Sullivan Maillet J, Baird Schwartz D, Posthauer ME, Academy of Nutrition and Dietetics. Position of the Academy of Nutrition and Dietetics: ethical and legal issues in feeding and hydration. J Acad Nutr Diet. 2013 Jun; 113(6): 828–33. Erratum in: J Acad Nutr Diet. 2013 Jul; 113(7): 985.
- Schwartz DB, Posthauer ME, O'Sullivan Maillet J. Practice paper of the Academy of Nutrition and Dietetics abstract: ethical and legal issues of feeding and hydration. J Acad Nutr Diet. 2013 Jul; 113(7): 981.
- Touger-Decker R, Mobley C, Academy of Nutrition and Dietetics. Position of the Academy of Nutrition and Dietetics: oral health and nutrition. J Acad Nutr Diet. 2013 May; 113(5): 693–701.

BOX 1.3 LIFE CYCLE PERSPECTIVES

The Role of the RDN in Pediatric Care Colette LaSalle, PhD, RDN San Jose State University

The role of the registered dietitian nutritionist (RDN) in pediatric care encompasses distinct challenges related to meeting the specialized needs of children. The primary role of the pediatric RDN is to optimize nutrient intake to promote growth and development in the presence of complicating factors such as acute or chronic illness or

developmental delays. The RDN conducts a comprehensive nutrition assessment to obtain information related to medical and nutritional history, food preferences, typical eating patterns, and allergies while using pediatric guidelines to estimate nutritional requirements, analyze intake, and assess weight as compared to standards for age and length. One

The Role of the RDN in Pediatric Care (continued)

unique feature of pediatric practice is that, depending on the age of the child, some if not all of this information will be obtained from the caregivers. Pediatric RDNs design nutrition interventions to address feeding problems, behavior at mealtimes, and altered energy and nutrient needs. While these interventions focus on optimizing intake for the child, this cannot be accomplished unless the family or caregiver understands the recommendations and is willing and able to adhere. Thus, pediatric RDNs also educate family members and provide referrals to other health care providers such as speech-language pathologists, occupational therapists, and community food programs.

RDNs may work in intensive care units (ICUs) that are specialized to either neonates (NICU) or pediatrics (PICU). In each of these ICUs, the RDN plays a specialized role due to the increased level of nutritional risk associated with preterm birth, congenital defects, trauma, sepsis, and critical care. RDNs working in these settings screen patients for level of risk and develop early nutrition interventions for high-risk cases such as children who require enteral and parenteral feedings. Additionally, in the neonate unit, RDNs may educate mothers on how to breastfeed premature infants or, if necessary, supplement infant feeding with high-calorie breast milk fortifiers.

Pediatric dietitians work with diverse disorders in several specialized areas of practice encompassing a large variety of conditions that may impact nutritional needs or status, including the following:

- Metabolic disorders such as phenylketonuria, homocystinuria, tyrosinemia, disorders of the urea cycle pathways, methylmalonic and propionic acidemia, fatty acid oxidation disorders, mitochondrial disorders, disorders of carbohydrate metabolism
- Genetic disorders such as cystic fibrosis and fragile X syndrome
- Gastrointestinal diseases such as inflammatory bowel disease, Crohn's disease, and ulcerative colitis
- Chronic organ disease (kidney disease, heart disease)
- Respiratory diseases such as bronchodysplasia
- Feeding difficulties related to developmental delay or functional impairments such as cleft palate and eating disorders
- Infectious diseases such as HIV
- Cancers
- Endocrine disorders such as type 1 or type 2 diabetes mellitus

References

- Academy Quality Management Committee. Academy of Nutrition and Dietetics: Revised 2017 Standards of Practice for Registered Dietitian Nutritionists. J Acad Nutr Diet. 2018; 118:141–65.
- Academy of Nutrition and Dietetics. Position of the Academy of Nutrition and Dietetics: nutrition services for individuals with intellectual and developmental disabilities and special health care needs. J Acad Nutr Diet. 2015; 115:593–608.
- 3. Academy of Nutrition and Dietetics. Position of the Academy of Nutrition and Dietetics: nutrition guidance for healthy children ages 2 to 11 years. *J Acad Nutr Diet*. 2014; 114:1257–76.

discuss dietetics practice in a few common settings. In addition, clinical dietitians may be certified in a medical specialty and become, for example, diabetes educators, lactation consultants, or nutrition support specialists. Nutrition therapy practice certifications and their requirements are listed in Table 1.3.

1.3 OTHER HEALTH PROFESSIONALS—INTERDISCIPLINARY TEAMS

In the health care setting, individuals from different disciplines communicate with each other regularly in order to best care for their patients. Dietitians are integral members of the patient's health care team and collaborate with physicians, pharmacists, nurses, respiratory therapists, speech pathologists, occupational therapists, social workers, and many others when providing nutritional treatment see Figure 1.2. Dietitians must know the roles of the other team members in order to be effective and to ensure optimal patient care. Table 1.4 covers the education and training requirements for health professionals and the job roles with which a dietetics student should be familiar when first starting to practice dietetics.

The practice of medicine by **physicians** includes the diagnosis, treatment, correction, advisement, or prescription for any human disease, ailment, injury, infirmity, deformity, pain, or other condition, physical or mental. All physicians in the United States have advanced training and certification in a specialized area of medicine or surgery. Table 1.5 lists the recognized board specialties and subspecialties. Nutritionally, physicians are responsible for prescribing nutrition support

and nutrition prescriptions for their patients but typically work in collaboration with the RDN.

The largest group of health care workers in the United States is **nurses**. Registered nurses (RNs) assist in the treatment of patients, administer medications and intravenous

Figure 1.2 Collaboration

Nutritional care requires collaboration among members of the entire health care team. Interprofessional teams work together to provide optimal patient care.



Source: Courtesy of Marcia Nelms.

Table 1.3 Dietetics Practice Certifications Requirements

Specialty	Certifying Organization (webpage)	Requirements
Board Certified Specialist in Pediatric Nutrition (CSP)	Academy of Nutrition and Dietetics/ Commission on Dietetic Registration (http://cdrnet.org)	Current RDN or RD, 2 years minimum length of RDN status, 2000 hours of pediatric practice within the past 5 years, and successful completion of the Board Certification as a Specialist in Dietetics examination
Board Certified Specialist in Renal Nutrition (CSR)	Academy of Nutrition and Dietetics/ Commission on Dietetic Registration (http://cdrnet.org)	Current RDN or RD, 2 years minimum length of RDN or RD status, 2000 hours of renal practice within the past 5 years, and successful completion of the Board Certification as a Specialist in Dietetics examination
Board Certified Specialist in Gerontological Nutrition (CSG)	Academy of Nutrition and Dietetics/ Commission on Dietetic Registration (http://cdrnet.org)	Current RDN or RD, 2 years minimum length of RDN or RD, 2000 hours of gerontological practice within the past 5 years, and successful completion of the Board Certification as a Specialist in Dietetics examination
Board Certified Specialist in Sports Dietetics (CSSD)	Academy of Nutrition and Dietetics/ Commission on Dietetic Registration (http://cdrnet.org)	Current RDN or RD, 2 years minimum length of RD status, 1500 hours of sports dietetics practice within the past 5 years, and successful completion of the Board Certification as a Specialist in Dietetics examination
Board Certified Specialist in Oncology Nutrition (CSO)	Academy of Nutrition and Dietetics/ Commission on Dietetic Registration (http://cdrnet.org)	Current RDN or RD, 2 years minimum length of RD status, 2000 hours of oncology dietetics practice within the past 5 years, and successful completion of the Board Certification as a Specialist in Dietetics examination
Advanced Practice Certification in Clinical Nutrition	Academy of Nutrition and Dietetics/ Commission on Dietetic Registration (http://cdrnet.org)	Current RDN or RD for 4 calendar years, graduate degree from a US-regionally accredited college or university, document 8000 hours post RDN or RD of clinical nutrition practice no older than the past 15 years (800 of the required hours must be within the past 2 years), and CDR Advanced Practice Certification in Clinical Nutrition Examination
Certified Diabetes Educator (CDE)	National Certification Board for Diabetes Education (www.ncbde.org)	Minimum of 2 years' experience working as a registered dietitian, minimum of 1000 hours of professional practice experience in diabetes self-management education with a minimum of 40% (400 hours) accrued in the most recent year preceding application, minimum of 15 clock hours of continuing education activities applicable to diabetes within the 2 years prior to applying for certification, and successful completion of the Certified Diabetes Educator examination
Certified Nutrition Support Clinician® (CNSC)	National Board of Nutrition Support Certification (www.nutritioncare.org/ nbnsc)	Current RD, RDN, or Canadian equivalent, at least 2 years' experience in specialized nutrition support (parenteral and enteral nutrition) recommended for candidates, and successful completion of the Certification Examination for Nutrition Support Clinician
Lactation Consultant (IBCLC)	International Board of Lactation Consultant Examiners (http://iblce.org)	Minimum of 90 hours of continuing education in lactation, 1000 hours of lactation-specific clinical practice within 5 years, and successful completion of the certification examination

Table 1.4 Education and Certification Requirements of Selected Members of the Health Care Team

Health Profession	Education	Degree Initials	Credentialing
Physician	Doctoral or professional degree	MD; DO	State licensure exam
Nurse	Two-year degree	AA	State licensure exam
	Four-year degree	BSN	
	Graduate degree	Advanced Practice RN (Nurse Practitioner, Nurse Midwife, Nurse Anesthetist)	
Pharmacist	Four years graduate education	PharmD	State licensure exam and National exam (NAPLEX)
Occupational therapist	Clinical doctorate degree	OTD	National exam for registration (NBCOT)
Physical therapist	Clinical doctorate degree	DPT	National exam for registration (NPTE)
Speech-language pathologist	Master's degree plus a clinical fellowship	MS or MA	National exam for Certificate of Clinical Competence (CCC)
Social worker	Bachelor's degree or master's degree	BSW or MSW	State licensing, certification, or registration

Source: Occupational Outlook Handbook (OOH), April 13, 2018. Washington, DC: U.S. Bureau of Labor Statistics. http://www.bls.gov/ooh/